

# EVOLUTION™ 6' X 36" AIR BATH

## EVOLUTION™ 6' X 36" AIR BATH

Comfortable bathing design with form-fitted backrest and molded-in armrests

### ☐ 7236V.068C Air Bath

- EverClean® System
- Acrylic with fiberglass reinforcement
- Deep Soak Overflow Drain for maximum water depth
- Can be drop-in or undermount installed
- Full body massage with 24 strategically placed air jets
- Variable speed air blower with heater
- Automatic purge with timer
- Chrome jets (optional color-matched jet caps)

### **Nominal Dimensions:**

72" x 36" x 21-1/4" (1829 x 914 x 540mm)

# **Compliance Certifications - Meets or Exceeds the Following Specifications:**

- Underwriters Laboratories Hydromassage Bathtubs UL 1795
- ASME A112.19.7M for Air Bath Appliances
- ANSI Z124.1 for Plastic Bathtubs
- ASTM E162 for Flammability
- NFPA 258 for Smoke Density

American Standard whirlpools with EverClean® incorporate a patented silver-ion additive right into the circulation piping to protect the pipes from mold, mildew, algae and fungus that could cause deterioration or staining of the pipes.

SEE REVERSE FOR PRODUCT DIMENSIONS AND SPECIFICATIONS



### **Components Required:**

☐ Bath Filler\*: (specify finish)

☐ Bath Drain: 1599.205.XXX (specify color)

### **Custom Accessories Available:**

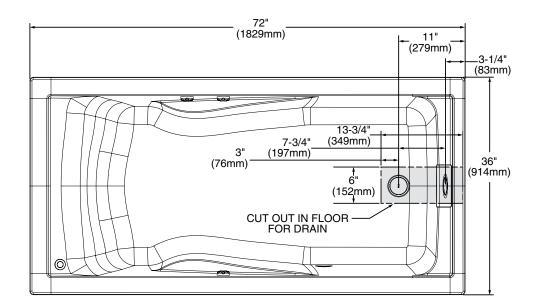
- ☐ Six Foot Apron: 9271.019.XXX (specify color)
- ☐ Tile Bead Kit: 751755-100
- ☐ Air Bath Button Cover Set: 9810.025 (specify color)
- ☐ Air Blower Remote Mounting Kit: 754025-0071A

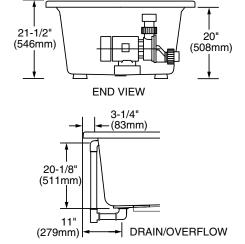
For color/finish availability and other faucet choices, please see the Product Selector and Pricing Guide.

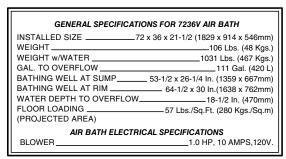
H85

<sup>\*</sup> See American Standard Faucet Selector









DIMENSIONS OF FIXTURES ARE NOMINAL AND MAY VARY WITHIN THE RANGE OF TOLERANCES ESTABLISHED BY ANSI STANDARDS Z124.1 AND A112.19.7.

#### NOTES:

BATH CAN BE INSTALLED EITHER ABOVE OR BELOW FLOOR LINE AS PIER, ISLAND OR PENINSULA TYPE INSTALLATION. SUMP OF BATH IS SUPPORTED BY INTEGRAL FEET. NO ADDITIONAL SUPPORT REQUIRED. ENCLOSING MATERIAL BY OTHERS.

■ REFER TO INSTALLATION INSTRUCTIONS SUPPLIED WITH AIR BATH, DECK MOUNTED SPOUT AND INTEGRATED BATH FILLER FOR ADDITIONAL INFORMATION.

OPTIONAL 3-WALL TILING BEAD KIT No. TILE-BEAD AND APRON No. 6FT-APRON MUST BE ORDERED SEPARATELY. PROVIDE SUITABLE REINFORCEMENT FOR ALL SUPPORTS.

**IMPORTANT:** Dimensions of fixtures are nominal and may vary within the range of tolerances established by ANSI Standard Z124.1 These measurements are subject to change or cancellation. No responsibility is assumed for use of superseded or voided leaflet.