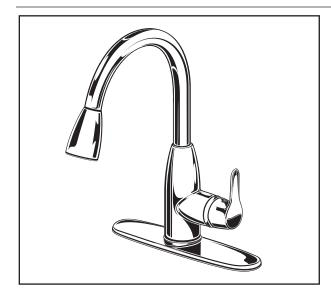


COLONY SOFT

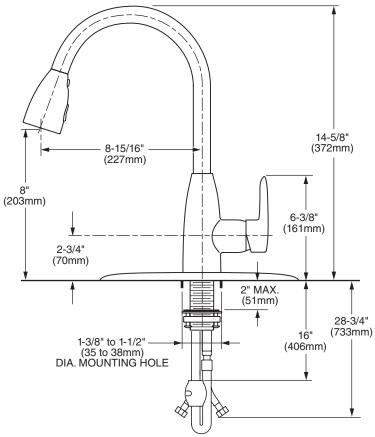
SINGLE CONTROL KITCHEN FAUCET

WITH PULL-DOWN SPRAY



MODEL NUMBER:

- ☐ 4175.300 Pull Down Kitchen Faucet
- ☐ 4175.300.F15 Pull Down Kitchen Faucet Same as above. 1.5gpm flow rate.



GENERAL DESCRIPTION:

Metal body and handle with brass swivel spout. Pull-down spray with adjustable spray pattern and pause feature. Nylon braided pull out hose. Washerless 40mm ceramic disc valve cartridge. Braided flexible supply hoses with 3/8" compression connections. Brass mounting shank with brass fixation ring. Complete with two integral check valves. 2.2gpm/8.3L/min. maximum flow rate, 1.5gpm/5.7 L/min. maximum flow rate for F15 models. Fitting can be mounted with or without metal escutcheon plate (escutcheon size 10"L x 2-3/4"W).

PRODUCT FEATURES:

Ceramic Disc Valve Cartridge: Assures smooth, precise valve control and a lifetime of drip-free, maintenance-free performance.

Brass Construction: Highest quality materials for durability &

Memory Position Valving: Allows user to turn valve on and off at preferred temperature setting without readjusting handle position each time.

Lead Free: Faucet contains ≤ 0.25% total lead content by weighted average.

Pull-down Spray: Adjustable spray pattern-stream to spray and pause feature.

Integral Check Valves: Prevents back flow.

Choice of Finishes: Choice of Polished Chrome, Stainless Steel (PVD) or Matte Black.

SUGGESTED SPECIFICATION:

Single control kitchen faucet shall feature a metal body with pull-down spray. Shall also feature washerless ceramic disc valve cartridge, flexible supply hoses and two integral check valves. Fitting shall be American Standard Model # 4175.300.____.

Revised 3/11 © 2011 AS America Inc.



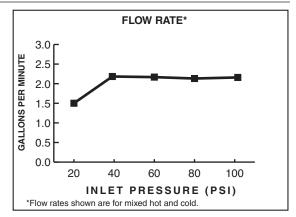
COLONY SOFT

SINGLE CONTROL KITCHEN FAUCET WITH PULL-DOWN SPRAY

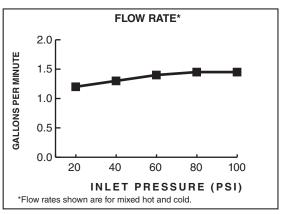
CODES AND STANDARDS

These products meet or exceed the following codes and standards:

ANSI A117.1 ASME A112.18.1 NSF 61/Section 9 & Annex G CSA B125



2.2gpm/8.3L/min. FLOW RATE



1.5gpm/5.7 L/min. FLOW RATE

		Finish Options		
4175.300		Polished Chrome	Stainless Steel	Matte Black
Product			(PVD)	
Number	Description	002	075	242
4175.300	Pull-down Kitchen Faucet.			
4175.300.F15	Same as above. 1.5gpm flow rate.			

Meets the American Disabilities Act Guidelines and ANSI A117.1 Requirements for the physically challenged.