$32 \times 32 \times 72$ (815 x 815 x 1830) • Fax on Demand #1002



FEATURES

- Shower stall
- Smooth wall finish
- Molded toiletry shelves
- Space saving design (Not listed by IAPMO or FHA)
- Slip-resistant textured bottom
- Center drain
- Gelcoat surface
- 5-year limited warranty

OPTIONS

- Grab bar reinforcement
- Factory installed assisted care grab bars
- Brass shower drain
- Shower door series LOO1

AQUATIC ADVANTAGE

- National distribution
- 5 manufacturing facilities
- Private fleet
- Centralized customer service
- Field support
- 24-hour fax-on-demand

COLOR & TRIM OPTIONS

Stock	Premium
Almond	Black
Biscuit	Mexican Sand
Bone	Sand Bar
Linen	
Sterling Silver	
White	







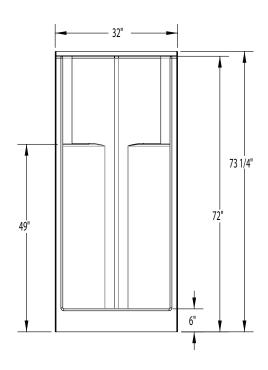
Fax on Demand #1002

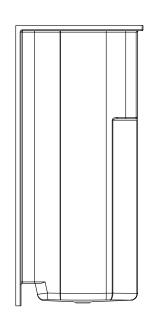
1323C

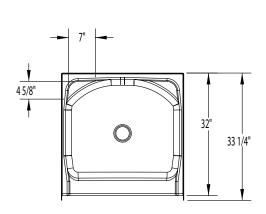
32 x 32 x 72 (815 x 815 x 1830) inches (mm)











FEATURES Ibs (kg)

Dimensional Tolerance ± %". Dimensions needed for site preparation should be measured from the unit. Aquatic assumes no responsibility for preparatory work.

Model #	Material	Wall Finish	Pieces	Drain	Seat	Net Wt.	Pkg. Wt.
Shower #132	3C Gelcoat	Smooth	1	Center	-	81 (37)	86 (39)

DIMENSIONS

Specifications	inches (mm)
Width: Overall / Net	32 (815)
Depth: Overall / Net	33 ¼ (845) / 32 (815)
Height: Overall / Net	73 ¼ (1860) / 72 (1830)
Enclosure Opening	27 ¾ (705)
Skirt Height	6 (150)
Drain Rough-In (from Back Wall)	15 ¾ (400)
Drain Rough-In (from Side Wall)	16 (405)
Drain: Diameter / Clearance	3 1/4 (85) / 3/4 (20)

FRAMING DIMENSIONS inches (mm)

Туре	D Depth	W Width	H Height	Α	В	С
Alcove	33 ¼ (845)	32 1/8 (815)	73 ¼ (1860)	Box Out	16 (405)	15 ¾ (400)

