
SYMPHONY 15 - SYMPHONY AIR SERIES

59 ½ x 30 x 20 ¼ (1510 x 760 x 515) • Fax on Demand #1344

MODEL #AISE6030SYAIR



AQUATIC ADVANTAGE

- National distribution
- 6 manufacturing facilities
- Private fleet
- Centralized customer service
- Field support
- 24-hour fax-on-demand

COLOR & TRIM OPTIONS

Stock

Almond Bone Linen/Biscuit Sterling Silver White

FEATURES

- Air bath system
- Air blower
- Air heating system
- Automatic purge and dry cycle
- Bath-side on/off button
- Sculpted armrests
- Slip-resistant floor
- Universal drain
- Lucite cast acrylic surface
- Limited 10-year warranty

OPTIONS

- Comfort pillow: Biscuit, Black, White
- Bolt-on grab bar(s): Chrome, Oil-Rubbed Bronze, Polished Brass, Brushed Nickel, Color Matched (Biscuit, White)
- Cable drive waste & overflow: Chrome, Oil Rubbed Bronze, Polished Brass, Brushed Nickel, Color Matched (Biscuit, Bone, White)
- Lift & turn waste & overflow: Chrome, Oil Rubbed Bronze, Polished Brass, Brushed Nickel
- Optional blower location
- Acrylic skirt: Color Matched





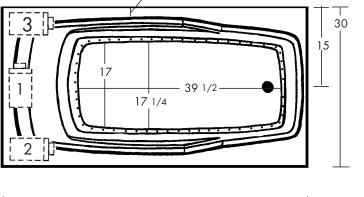
TECHNICAL SPECIFICATIONS

Symphony Series • Fax on Demand #1344

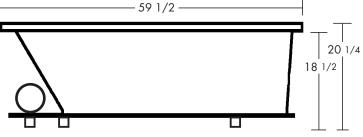
SYMPHONY 15

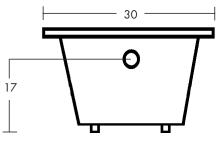
59 ½ x 30 x 20 ¼ (1510 x 760 x 515) inches (mm)





Deck Width 2





FEATURES lbs (kg) Dimensional Tolerance ± 3/8". Dimensions needed for site preparation should be measured from the unit. Aquatic assumes no responsibility for preparatory work.

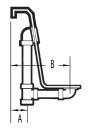
Type and Model #	Material	Air System	Heater	Controls	Drain	Pkg. Wt.
Air Bath #AISE6030SYAIR	Acrylic	Channel	Inline	Pneumatic	Universal	144 (65)

DIMENSIONS inche

Width	Depth	Height	Skirt
Overall / Net	Overall / Net	Overall / Net	Height
59 ½ (1510)	30 (760)	20 ¼ (515)	_

PLUMBING DIMENSIONS inches (mm)

A	В
2 (50)	8 ¼ (210)



SUMP DATA inches (mm)

Capacity to	Min. Operating
Overflow	Capacity
gal (ltr)	gal (ltr)
45 (170)	41 (155)

ELECTRICAL DATA

Component	Specification	Requirement
Blower/Heater	5 AMP; 120 V	15 AMP; 120V, separate circuit; Class A GFCI

NOTES: 1) Where applicable, utilize cut-out templates packed with unit for deck cutouts.

2) 16 x 20 (405 x 510) minimum access required at pump/blower location(s).

Each Symphony air bath is equipped with an air heating system to raise the temperature of the air entering the bath. This air temperature will be lower than the bathing temperature of the water, but will help reduce rapid decrease in water temperature. In addition, the air coming from the air jets will feel cool against the skin. This system does not heat the water.