
SYMPHONY 11 - SYMPHONY AIR SERIES

60 x 36 x 19 1/2 (1525 x 915 x 495) • Fax on Demand #1340

RIGHT DRAIN MODEL #AIIS6036RSYAIR LEFT DRAIN MODEL #AIIS6036LSYAIR



AQUATIC ADVANTAGE

- National distribution
- 6 manufacturing facilities
- Private fleet
- Centralized customer service
- Field support
- 24-hour fax-on-demand

COLOR & TRIM OPTIONS

Stock

Almond Bone Linen/Biscuit Sterling Silver White

FEATURES

- Air bath system
- Air blower
- Air heating system
- Automatic purge and dry cycle
- Bath-side on/off button
- Integral skirt with removable front access panels
- Integral tile flange
- Sculpted armrests
- Slip-resistant floor
- Left or right drain
- Lucite cast acrylic surface
- Limited 10-year warranty

OPTIONS

- Comfort pillow:
 Biscuit, Black, White
- Cable drive waste & overflow: Chrome, Oil Rubbed Bronze, Polished Brass, Brushed Nickel, Color Matched (Biscuit, Bone, White)
- Lift & turn waste & overflow:
 Chrome, Oil Rubbed Bronze,
 Polished Brass, Brushed Nickel













Symphony Series • Fax on Demand #1340

SYMPHON

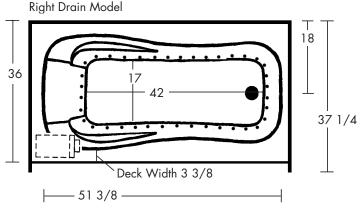
60 x 36 x 19 ½ (1525 x 915 x 495) inches (mm)

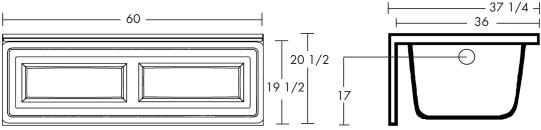












FEATURES Ibs (kg) Dimensional Tolerance \pm 3/8". Dimensions needed for site preparation should be measured from the unit. Aquatic assumes no responsibility for preparatory work.

Type and Model #	Material	Air System	Heater	Controls	Drain	Pkg. Wt.
Air Bath #AIIS6036LSYAIR	Acrylic	Channel	Inline	Pneumatic	Left	170 (80)
Air Bath #AllS6036RSYAIR	Acrylic	Channel	Inline	Pneumatic	Right	170 (80)

DIMENSIONS inches (mm)

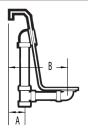
Width	Depth	Height	Skirt
Overall / Net	Overall / Net	Overall / Net	Height
60 (1525)	36 (915)	20 ½ (520) / 19 ½ (495)	19 (480)

SUMP DATA inches (mm)

Capacity to	Min. Operating
Overflow	Capacity
gal (ltr)	gal (ltr)
52 (195)	43 (160)

PLUMBING DIMENSIONS inches (mm)

Α	В
2 1/4 (55)	8 ½ (215)



ELECTRICAL DATA

Component	Specification	Requirement
Blower/Heater	5 AMP; 120 V	15 AMP; 120V, separate circuit; Class A GFCI

1) Where applicable, utilize cut-out templates packed with unit for deck cutouts.

2) 16×20 (405×510) minimum access required at pump/blower location(s).

Each Symphony air bath is equipped with an air heating system to raise the temperature of the air entering the bath. This air temperature will be lower than the bothing temperature of the water, but will help reduce rapid decrease in water temperature. In addition, the air coming from the air jets will feel cool against the skin. This system does not heat the water.