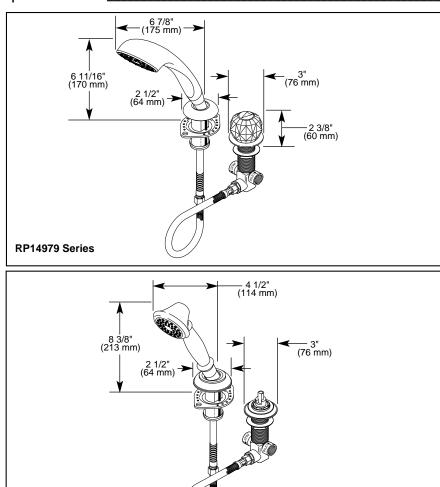


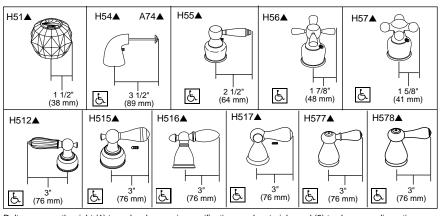
Submitted Model No.: _

Specific Features:



Available LHP Handle Options ▲ Designate proper finish suffix

RP33791LHP Series



Delta reserves the right (1) to make changes in specifications and materials, and (2) to change or discontinue models, both without notice or obligation. Dimensions are for reference only. See current full-line price book for finish options and product availability. DSP-B-RP14979/RP33791-LHP Rev. C

DELTA ROMAN TUB HAND HELD SHOWER

- Roman Tub Deck Mount Hand Held Shower
- Ledge or Wall Mount Transfer Valve

STANDARD SPECIFICATIONS:

- Solid fabricated brass body.
- Ledge or wall mount transfer valve for maximum 1 3/4" (44 mm) deck thickness.
- 69" (1753 mm) flexible hose.
- LHP-Less Handle Program. See handle options below.
- Control mechanism is a rotating cylinder type with stainless steel plate and 180° rotation, with replaceable non-metallic seats operating in stainless steel lined sockets.
- All operating parts shall be replaceable from the top.
- 1/2"-14 NPSM threaded female inlets and outlets.
- Do not install hot and cold inlet water supplies directly to transfer valve. Must be installed to another valve in order to control volume and temperature.
- Handshower includes double check valves for backflow prevention.

WARRANTY

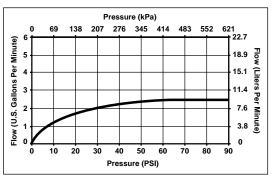
- Lifetime Faucet and Finish Limited Warranty to the original consumer purchaser to be free from defects in material and workmanship.
- 5 Year Limited Warranty for usage in all industrial, commercial and business applications.



COMPLIES WITH:

Indicates ADA compliance to

- ICC/ANSI A117.1
- ASME A112.18.1 / CSA B125.1
- ASME A112.18.3



Available LHP Handle Accent Options



A Division of Masco Corporation of Indiana © 2006 Masco Corporation of Indiana