Wastewater

10S-CIM Series



Features

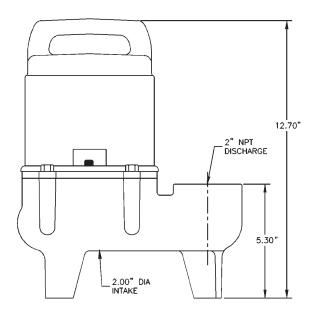
- Handles liquids and solid waste materials up to 2" diameter
- Cast iron pump housing and volute with protective epoxy coating for corrosion and rust resistance
- Oil-filled motor housing for lifetime lubrication and rapid heat dissipation
- Stainless steel fasteners
- Mechanical seals (stainless steel spring, nitrile parts, carbon and ceramic faces)
- Thermal overload protection
- All models are UL/CSA listed (except 127V version)

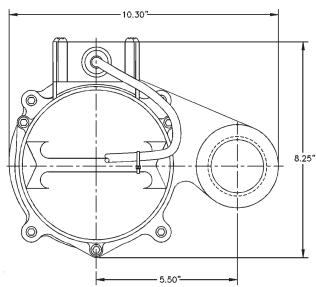






Dimensional Outline





Specifications

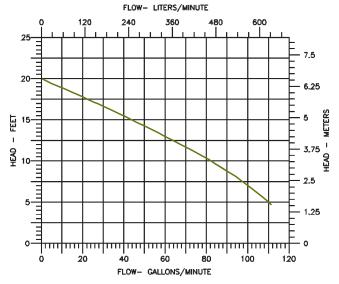
•														
Model	Item	Listing	НР	Volts	Solids Size Running		Performance (GPM@Head)			Shut Off		Cord Length	Weight	Dimensions
No.	No.	Listing	Ш		(Dia. in.)	Amps/Watts	5'	10'	15'	Feet	PSI	(ft.)	(lbs.)	H x L x W (in.)
10S-CIM	511400	UL/CSA	1/2	115	2	12/1000	110	85	45	20	8.7	15	44	12.70 x 10.3 x 8.25
10S-CIM	511501	_	1/2	127	2	12/1000	150	100	54	20	8.7	15	44	12.70 x 10.3 x 8.25
10S-CIM*	511450	UL/CSA	1/2	115	2	12/1000	110	85	45	20	8.7	15	46	12.70 x 11.5 x 8.25
10S-CIM	511475	UL/CSA	1/2	208/230	2	6.6/1100	110	85	45	20	8.7	15	44	12.70 x 10.3 x 8.25
10S-CIM*	14940725	UL/CSA	1/2	208/240	2	6.6/1100	110	85	45	20	8.7	15	46	12.70 x 11.5 x 8.25

^{*3&}quot; discharge

Construction

Motor Housing	Epoxy Coated Cast Iron						
Impeller Material	Nylon						
Impeller Type	Vortex						
Volute	Epoxy-Coated Cast Iron						
Power Cord	SJTW						
Mechanical Shaft Seal	Nitrile parts with carbon and ceramic faces						
Fasteners	Stainless steel						
Shaft	Steel						
Bearings	Upper & lower ball bearings						

Performance Data





P.O. Box 12010 Oklahoma City, OK 73157-2010 Phone: 1.800.701.7894 Fax: 1.800.678.7867 www.LittleGiantPump.com



