





Kitchen Faucet S-23 Series

Specification Submittal

Model S-23-2-SM

Feature Highlights

- Single lever kitchen faucet with red & blue indicators on handle
- Handle limit stops
- 8-3/4 inch swing spout with aerator
- Ceramic control components
- Supply has 3/8 inch copper tubing, 8-inch centers
- Metal contruction, polished chrome
- 2.2 gpm (8.3 L/min) standard flow rate

Standards / Certifications

ASME A112.18.1-2005/CSA B125.1-05

Warranty

- Limited Lifetime to the original end purchaser in consumer installations.
- 5 years for commercial installations

S-23 series			
S-23-2-LP	S-23-2-W	S-23-1	S-23-3
ADA	ADA	E ADA	ADA

Ordering Information

Model Numbers

Append appropriate -suffix to model number.

- ☐ S-23 Faucet only
- □ S-23-1 Faucet with swivel spray aerator in place of hose and spray
- ☐ S-23-2
- Faucet with hose and spray
- □ S-23-3 Faucet with hose and spray mounted on
 - escutcheon

Finish Options / Modifications

Append appropriate -suffix to model number.

- -STN Radiance® satin finish* П
 - Polished chrome (standard finish)

Handle Options / Modifications

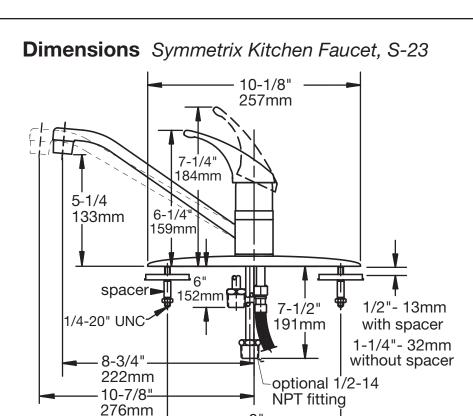
Append appropriate -suffix to model number.

- -LP Loop handle
- -W Lever handle 6 inch (152mm) chrome only

Other Options

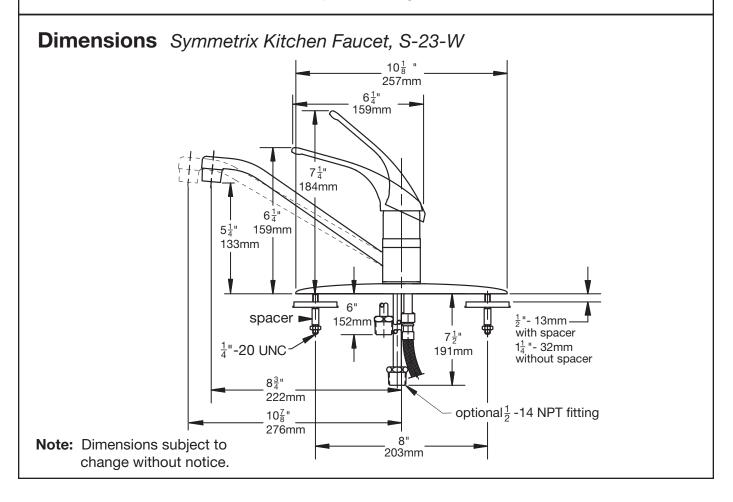
Append appropriate -suffix to model number.

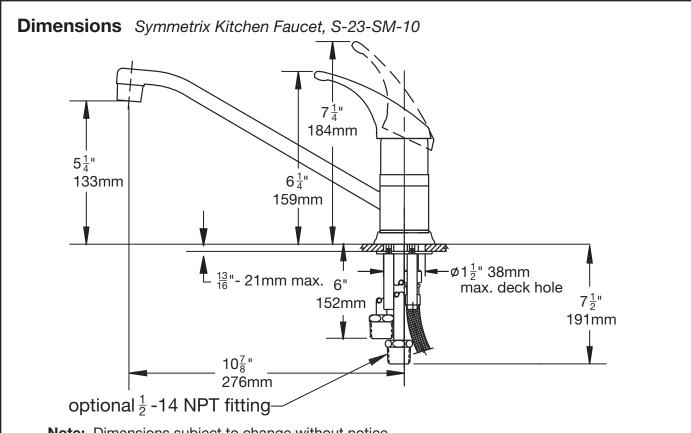
- ☐ -LST 18 inch copper supply tubing
- -BH 20 inch (508 mm) braided hose supplies (not available with -SM option)
- -10 10-7/8 inch swing spout with aerator
- -IPS 1/2 inch IPS connections
- .5 gpm (1.9 L/min) flow restrictor, vandal resist.
- ☐ **1.5** gpm (5.7 L/min) flow restrictor
- -VP Vandal resistant, standard 2.2 gpm aerator
- -NA Non-aerated, laminar flow outlet
- П -SM Single hole mounting (not available with -BH option)



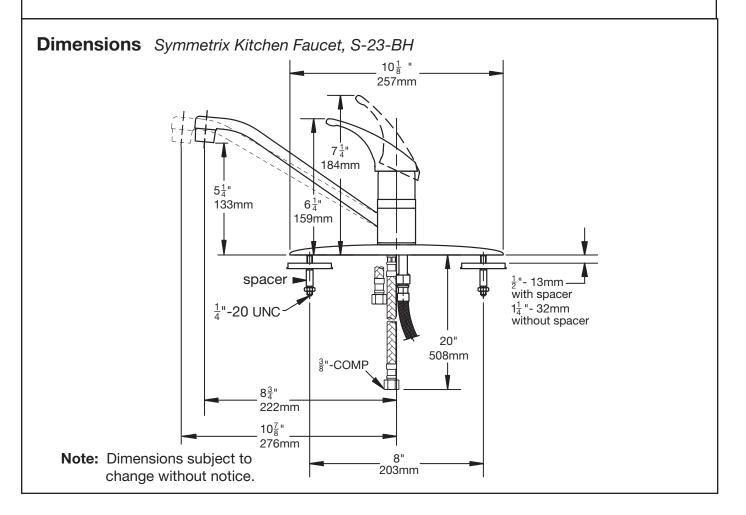
Note: Dimensions subject to change without notice.

– 8" – 203mm

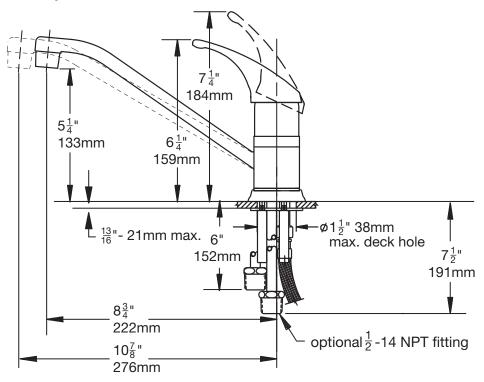




Note: Dimensions subject to change without notice.



Dimensions Symmetrix Kitchen Faucet, S-23-SM



Note: Dimensions subject to change without notice.

