TOTO<sub>®</sub> TS6P

# Push Button Valve (Rough Valve only)

#### **FEATURES**

- NPT connection
- Push button technology

#### CODES/STANDARDS

- Meets or exceeds ASME A112.18.1/CSA B125.1
- Certifications: IAPMO(cUPC), State of Massachusetts, City of Los Angeles, and others
- Code Compliance: UPC, IPC, NSPC, NPC Canada, and others





## PRODUCT SPECIFICATION

The push button valve shall have a NPT connection. Push button valve shall have push button technology. Push button valve shall be TOTO Model TS6P.

## Push Button Valve (Rough Valve only)

## **SPECIFICATIONS**

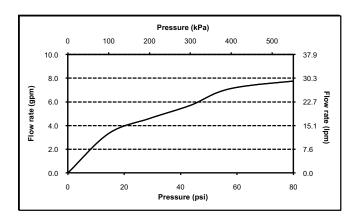
Warranty Lifetime Limited Warranty

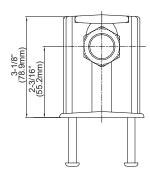
(Residential Use)

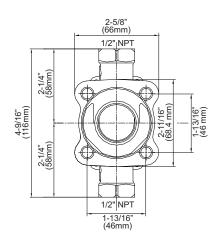
One Year (Commercial Use)

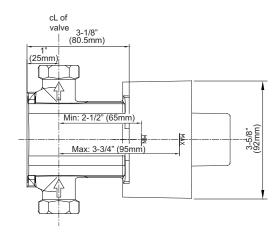
Material BrassShipping Weight 2.17 lbs.

Shipping Dimensions 7"L x 6-1/4"W x 5"H











These dimensions and specifications are subject to change without notice