

LT511(G)

Supreme® Self-Rimming Lavatory

FEATURES

- 20" x 17"
- SanaGloss[®] ceramic glaze prevents debris and mold from sticking to ceramic surfaces, leading to fewer chemicals and less water in cleaning
- Front overflow
- Vitreous china
- ADA compliant
- Complete with installation template

MODELS

- LT511G Lavatory with single hole faucet center, with SanaGloss (#01, #03, #11, #12)
- LT511 Lavatory with single hole faucet center, without SanaGloss (#51 only)
- LT511.4G Lavatory with 4" faucet centers, with SanaGloss (#01, #03, #11, #12)
- LT511.4 Lavatory with 4" faucet centers, without SanaGloss (#51 only)
- LT511.8G Lavatory with 8" faucet centers, with SanaGloss (#01, #03, #11, #12)
- LT511.8 Lavatory with 8" faucet centers, without SanaGloss (#51 only)

COLORS/FINISHES

#01 Cotton
#03 Bone
#11 Colonial White
#12 Sedona Beige
#51 Ebony

PRODUCT SPECIFICATION

The self-rimming lavatory shall be made of vitreous china. Lavatory shall be 20" in length and 17" in width. Product shall be with overflow and lavatory shall include mounting assembly and be ADA compliant. Lavatory shall be TOTO Model LT511_____.



CODES/STANDARDS

- Meets and exceeds ASME A112.19.2/CSA B45.1
- Certifications: IAPMO(cUPC), State of
- Massachusetts, City of Los Angeles, and others • ADA compliant
- Code compliance: UPC, IPC, NSPC, NPC Canada, and others

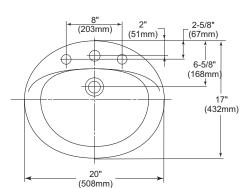


Supreme® Self-Rimming Lavatory

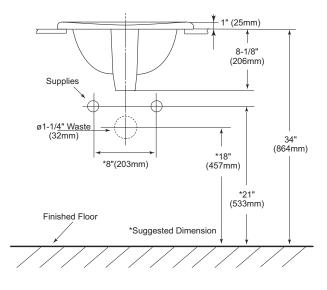
SPECIFICATIONS

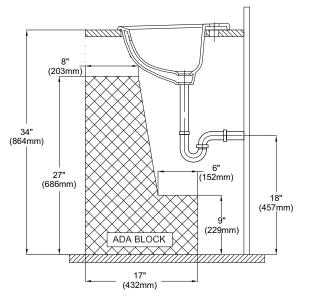
INSTALLATION NOTES

- Waste 1-1/4" O.D.
- Size 20"W x 17"D
- Basin 15-1/4"W x 11-1/8"D
- Warranty One Year Limited Warranty
- Material Vitreous china
- Shipping Weight 20 lbs.
- Shipping Dimensions 21-5/8"W x 19-1/8"D x 10-3/8"H



ADA Compliance Check





TOTO_®

These dimensions and specifications are subject to change without notice