TOTO_® LT401

Self-Rimming Lavatory

FEATURES

- 17-3/4" x 20-3/4"
- Vitreous china
- ADA compliant
- Concealed front overflow
- Complete with installation template and sealing compound

MODELS

- LT401 Lavatory only, with single hole faucet center
- LT401.4 Lavatory only with 4" faucet centers
- LT401.8 Lavatory only with 8" faucet centers



PRODUCT SPECIFICATION

The self-rimming lavatory shall be made of vitreous china. Lavatory shall be 20-3/4" x 17-3/4". Product shall be with front overflow and lavatory shall include mounting assembly and be ADA compliant. Lavatory shall be TOTO Model LT501_____.

COLORS/FINISHES

Standard #01 Cotton #03 Bone #12 Sedona Beige

CODES/STANDARDS

- Meets and exceeds ASME A112.19.2/CSA B45.1
- Certifications: IAPMO(cUPC), State of Massachusetts, City of Los Angeles, and others
- ADA compliant
- Code compliance: UPC, IPC, NSPC, NPC Canada, and others





Self-Rimming Lavatory

SPECIFICATIONS

Waste 1-1/4" O.D.

Size 20-3/8"W x 17-3/4"D Basin 15-1/2"W x 11"D

One Year Limited Warranty Warranty

Material Vitreous china

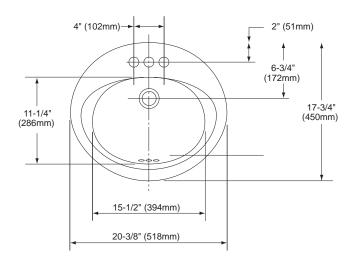
Shipping Weight LT401/LT401.4/LT401.8

21-1/2 lbs.

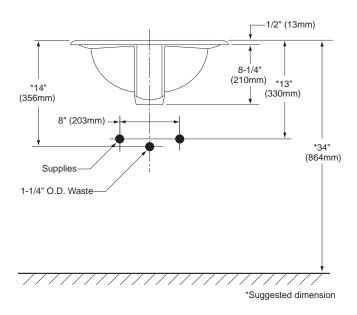
Shipping Dimensions LT401/LT401.4/LT401.8

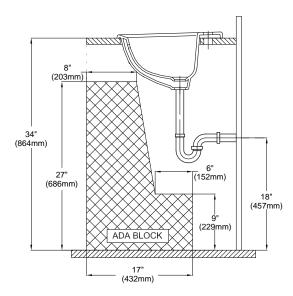
21-1/4"L x 18-1/4"W x

9-1/2"H



ADA Compliance Check





TOTO®

These dimensions and specifications are subject to change without notice