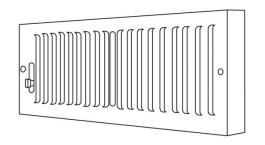
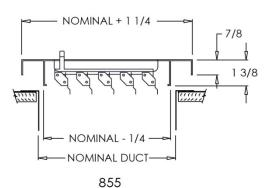
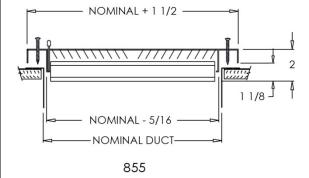


Residential Submittal Sheet

855 Series Stamped Baseboard Register







Model: 855

Description: Stamped Baseboard Register

Standard Features:

- Steel construction
- Fan shaped 1/2" spaced louvers
- Steel multi-shutter damper
- Margin edges are 7/8" projection for baseboard installation
- Mounting holes with color matching 2" baseboard Philips screws
- · All component parts, rivets, linkage, and handle enclosed in valve to assure troublefree operation
- Soft white

Finishes:

Standard Colors

- ☐ Soft White
- ☐ Driftwood Tan

Designer Colors

- \square Almond
- ☐ Camaro Silver ☐ Black Velvet
 - ☐ Coffee Tan ☐ Vanilla

☐ Navajo White

☐ Bronze

Additional Information:

Project / Location:	Submittal Notes
Engineer:	
Architect:	
Contractor:	