

Recommendation

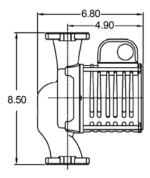
PUMP-Rec-02 Rev B

PUMP RECOMMENDATION FOR COPPER-FIN 45-500 BOILER

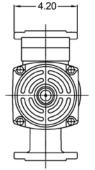
Pump Specifications											
Part No.	HorsePower	Flanges	Valute Mater	rial Flange Material	Ve	endor	Vendor Pro	duct Series	Orientation		
ARM3045PBF	1/6	1-1/2"	Cast Iron	Cast Iron	Arm	nstrong	E Se	eries	Vertical		
Installation Specifications											
Specific Model Maximum Flow Planned Temperature						Plann	ed Flow	Total Sys	tem Head		

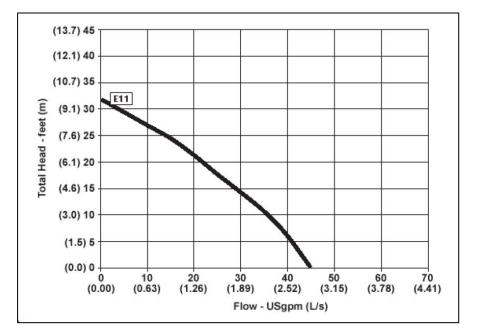
Specific Model	Maximum Flow	Planned Temperature	Planned Flow	Total System Head	
Number	Rate	Rise	Rate	Loss	
	30 GPM				

IMPORTANT: Read the Copper-fin 45-500 Installation and Operation Manual. If the planned system exceeds the pump capacity in flow and/or head see "Pump Curves-All Pumps" for alternate pumps and pump curves.



.







Lochinvar Corporation • 300 Maddox Simpson Pkwy • Lebanon, TN 37090 • 615-889-8900/Fax: 615-547-1000 www.Lochinvar.com