COMMERCIAL

Specifications

SINK DESCRIPTION

- Manufactured of 18 gauge stainless steel
- Single bowl is 21" x 16" x 8" deep
- The sink ledge has three fixture mounting holes,1-1/2" in diameter and 4" on center
- Has one 3-1/2" diameter recessed drain openings
- Soundshield undercoating maximizes sound deadening and inhibits condensation
- Made in USA
- Includes all necessary mounting hardware

CUT OUT DIMENSIÓNS

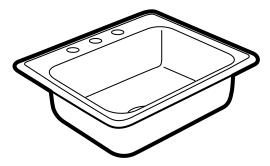
• Cut out dimensions are 24-3/8" x 21-3/8", with a 3/8" corner radius A tolerance of plus or minus 1/16" is acceptable

STANDARDS

 Third party certified to ASME A112.19.3M/CSA B45.4 and all applicable specifications referenced therein

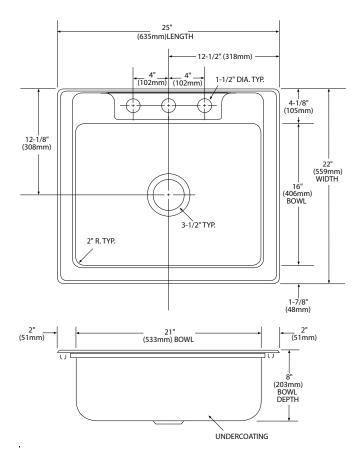
WARRANTY

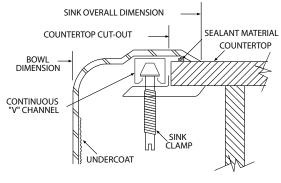
· Warranted for fifteen years against material or manufacturing defects



Single Bowl Kitchen Sink Model: 22106 (H-2522-3)







Installation Detail

CRITICAL DIMENSIONS

(DO NOT SCALE)