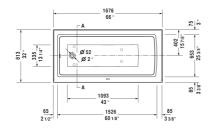
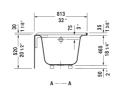


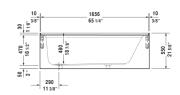
Architec Bathtub with panel height 20 1/2" # 700408000000091

|< 66" Inch >|









Bathtub with panel height 20 1/2"	Dimension	Weight	Order number
above floor rough, rectangle, with integrated panel and flange flange clips, tub feet, drain left, cUPC® listed*, Sanitary acrylic Filling capacity 39.4 gal			
Colors			
00 White			
Variant			
Base tub	66" x 32" Inch	105.8 lb	700408000000091
Infobox			
* Complies with the following standards: CSA B45.5/IAPMO 21: Minimum order qty. = 30 pcs., ANSI standard drain is required by Duravit), Available while supplies last			
Suitable products			
Flange clips 6 pcs., (included), for Architec bathtubs with integrated panel (height 19 1/4") and flange,			790160
Tub feet 4 pieces, (included), for Architec bathtubs with integrated panel (height 20 3/8") and flange,			790164

All drawings contain the necessary measurements which are subject to standard tolerances. They are stated in inch & mm and are non-binding. Exact measurements, in particular for customized installation scenarios, can only be taken from the finished ceramic piece.