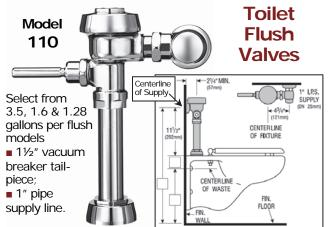
# **Sloan Manual Flush Valves**

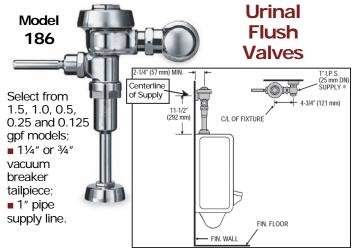
## Royal & Regal Manually Operated Flush Valves for Toilets and Urinals



#### Premium Royal vs. Regal XL Models

The Royal models are premium flush valves: Dual-filtered bypass flush diaphragms and free-spinning vandal-resistant stop valve supply covers. The Royal models also have a High back pressure Permex vacuum breaker flush connection. Other premium components throughout the Royal models means less repair!

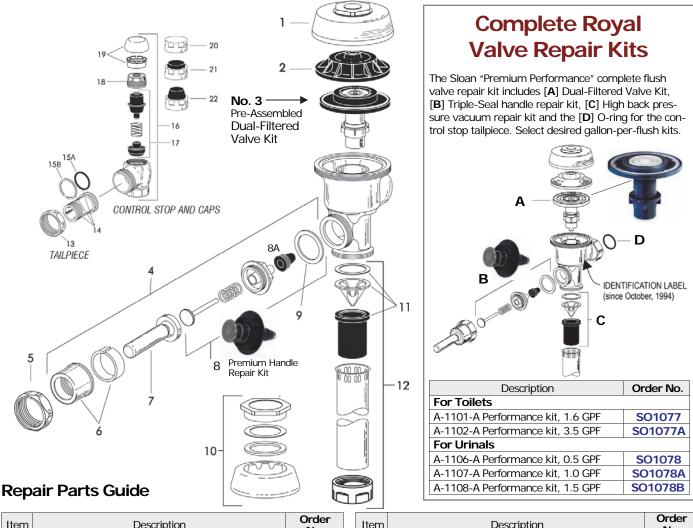
Toilet Flush Valve Description	Order No.
ROYAL Toilet Flush Valves — Institutional Q	uality
<b>Royal 110</b> , Centerline of supply 11.5" above fixture, 3.5 gallons per flush	SN1005
<b>Royal 111</b> , same as 110 but for low consumption 1.6 gallons per flush toilets	SN1005A
<b>Royal 111-1.28</b> , same as 110 but for high efficiency 1.28 gallons per flush toilets	SN1005B
<b>Royal 113</b> , Centerline of supply 16" above fixture, 3.5 gallons per flush	SN1006
<b>Royal 113-1.6</b> , same as 113, but 1.6 gallons per flush for low consumption toilet	SN1006D
<b>Royal 115</b> , Centerline of supply 24" above fixture, 3.5 gallons per flush	SN1007
<b>Royal 115-1.6</b> , same as 115, but 1.6 gallons per flush for low consumption toilet	SN1007A
REGAL XL Toilet Flush Valves, Good Quality 8	k Value!
<b>Regal 110XL</b> , Centerline of supply 11.5" above fixture, 3.5 gallons per flush	SN1004
<b>Regal 111XL</b> , same as Sloan 110 but for low consumption 1.6 gallons per flush toilets	SN1005C
<b>Regal 111-1.28XL</b> , same as Sloan 110 but for high efficiency 1.28 gallons per flush toilets	SN1005D
<b>Regal 113XL</b> , Centerline of supply 16" above fixture, 3.5 gallons per flush	SN1006G
<b>Regal 113-1.6XL</b> , same as Sloan 113, 1.6 gal- lons per flush for low consumption toilet	SN1006H
<b>Regal 115XL</b> , Centerline of supply 24" above fixture, 3.5 gallons per flush	SN1007C
<b>Regal 115-1.6</b> , same as Sloan 115, but 1.6 gallons per flush for low consumption toilet	SN1007D



Urinal Flush Valve Description	Order No.
ROYAL Urinal Flush Valves — Institutional Q	uality
<b>Royal 180</b> , Centerline 11.5" above fixture, 3.0 gallons per flush, <b>1¼</b> " top mounted urinals	SN1008
<b>Royal 180-1.5</b> , same as 180 but 1.5 gallons per flush, for <b>1</b> ¼″ top mounted urinals	SN1008A
<b>Royal 180-1.0</b> , same as 180 but 1.0 gallons per flush, for <b>1</b> ¼″ top mounted urinals	SN1008B
<b>Royal 186</b> , Centerline 11.5" above fixture, 1.5 gallons per flush, <b>¾</b> " top mounted urinals	SN1010
<b>Royal 186-1.0</b> , same as 186 but 1.0 gallons per flush, for <b>¾</b> ″ top mounted urinals	SN1010A
<b>Royal 186-0.5</b> , same as 186, but 0.5 gallons per flush for ¾" top mounted urinals	SN1010B
<b>Royal 186-0.25</b> , same as 186, but 0.25 gallons per flush for 3⁄4″ top mounted urinals	SN1010C
<b>Royal 186-0.125</b> , same as 186, but 0.125 gallons per flush for 3⁄4″ top mounted urinals	SN1010F
<b>REGAL XL</b> Urinal Flush Valves, Good Quality 8	Value!
<b>Regal 180XL</b> , centerline 11.5" above fixture, 3.5 gallons/flush, <b>1¼</b> " top mounted urinals	SN1008J
<b>Regal 180-1.5XL</b> , same as Sloan 180 but 1.5 gallons per flush, for <b>1</b> <sup>1</sup> / <sub>4</sub> " top mounted urinals	SN1008K
<b>Regal 180-1.0XL</b> , same as Sloan 180 but 1.0 gallons per flush, for <b>1</b> <sup>1</sup> / <sub>4</sub> " top mounted urinals	SN1008L
<b>Regal 186XL</b> , centerline 11.5" above fixture, 1.5 gallons/flush, <b>¾</b> " top mounted urinals	SN1010D
<b>Regal 186-1.0XL</b> , same as Sloan 186 but 1.0 gallons per flush, for <b>3</b> /4" top mounted urinals	SN1010E
<b>Regal 186-0.5XL</b> , same as Sloan 186 but 0.5 gallons per flush, for <b>34</b> ″ top mounted urinals	SN1010F

Toll Free: 800.772.2099 Corder Online: www.StateSupply.com Fax: 651.774.7156 Sales@StateSupply.com

# Sloan Royal "Premium Quality" Flush Valve Parts

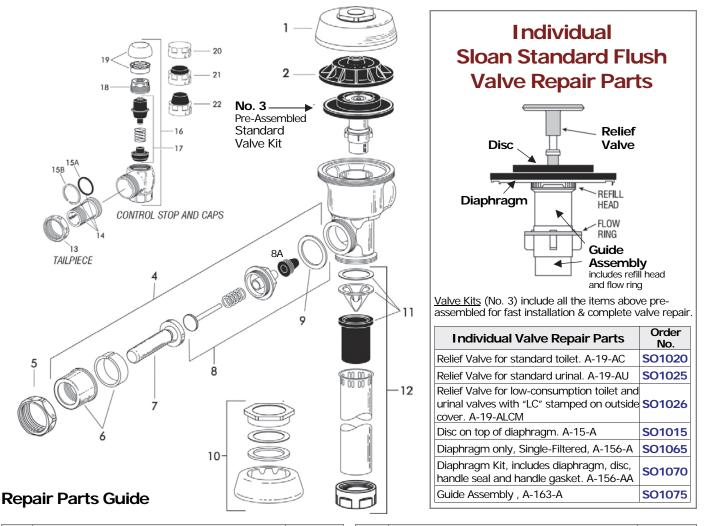


Item	Description	Order No.
1	A-72-CP, Chrome plated outside cover	SO1060
2	A-71, Inside plastic cover	SO1055
Du	al-Filtered Valve Kits (I tem 3):	
	A-1041-A Kit allows 1.6 gallons per flush	SO1076B
	A-1038-A Kit allows 3.5 gallons per flush	SO1076A
	A-1045-A Kit allows 1.28 GPF, high efficient toilets	SO1076F
3	A-1043-A Kit allows 0.5 gallons per flush	SO1076D
	A-1047-A Kit allows 0.25 GPF, high efficient urinals	SO1076G
	A-1042-A Kit allows 1.0 gallons per flush	SO1076C
	A-1037-A Kit allows 1.5 gallons per flush	SO1076
4	B-73-A, "Triple Seal" handle assembly	SO1109
5	A-6, Chrome plated handle coupling	SO1010
6	B-7-A, Chrome plated socket assembly	SO1080
7	B-74-A, Chrome plated handle grip only	SO1109A
8	B-51-A, "Triple Seal" handle repair kit	SO1106
8A	B-39, Handle seal only	SO1095
9	A-31, Handle gasket	SO1030
	F-5-A, 3/4" Chrome plated spud coupling assembly	SO1195
10	F-5-A, 1¼" Chrome plated spud coupling assembly	SO1200
	F-5-A, 1 <sup>1</sup> / <sub>2</sub> " Chrome plated spud coupling assembly	SO1205
11	V-651-A, High back pressure vacuum breaker kit	SO1386
	V-600-AA, 3/4" x 9" vacuum breaker, 9" tailpiece	SO1361
12	V-600-AA, 11/4 x 9" vacuum breaker, 9" tailpiece	SO1372
	V-600-AA, 11/2" x 9" vacuum breaker, 9" tailpiece	SO1386

Item	Description	Order No.
13	H-550, Chrome plated stop coupling	SO1237
14	H-551-A, Chrome plated adjustable tailpiece, 2-1/16" long	SO1240
15A	H-553, O-Ring	SO1260
15B	H-552, Locking Ring	SO1253
16	H-700-A, Chrome plated 1" control stop	SO1280
10	H-700-A, Chrome plated 3/4" control stop	SO1275
17	H-541-A, Control stop repair kit for H-700-A 1" and 3/4", also for the H-600-A 1" control stops	SO1250
17	H-543-A, Control stop repair kit, used with the H-600-A 3/4" control stops	SO1235
18	H-622, Chrome plated bonnet for the H-700-A 1" & 3/4", and the H-600-A 1" control stops	SO1274
18	H-577, Chrome plated bonnet, used with the H-600-A 3/4" control stops	SO1272
19	H-1010-A, <u>Vandal resistant</u> control stop cap, for H-700-A 1" & 3/4", the H-600-A 1" control stops	SO1258
19	H-1009-A, <u>Vandal resistant</u> control stop caps, used with the H-600-A 3/4" control stops	SO1257
20	H-573, Control stop cap, standard, for the H-700-A 1" & 3/4", and H-600-A 1" control stops	SO1270
	H-582, Control stop cap, standard, used with the H-600-A 3/4" control stops	SO1265
21	H-574, Control stop cap with bumper	SO1262
22	H-576, Control stop cap with extended bumper	SO1263

Toll Free: 800.772.2099 ■ Order Online: www.StateSupply.com ■ Fax: 651.774.7156 ■ Sales@StateSupply.com

# Sloan Royal & Regal "Standard" Flush Valve Parts

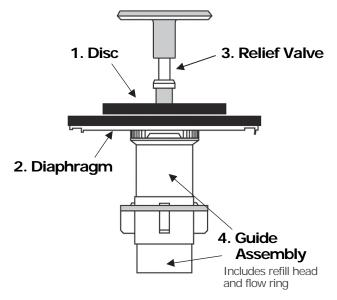


Item	Description	Order No.
1	A-72-CP, Chrome plated outside cover	SO1060
2	A-71, Inside plastic cover	SO1055
Sta	andard Valve Kits (Item 3):	
	A-36-A, Kit allows 4.5 gallons per flush, toilet	SO1040
	A-37-A, Kit allows 1.5 gallons per flush, urinal	
	A-38-A, Kit allows 3.5 gallons per flush, toilet	SO1050
3	A-41-A, Kit allows 1.6 gallons per flush, toilet	SO1052
	A-42-A, Kit allows 1.0 gallons per flush, urinal	SO1053
	A-43-A, Kit allows 0.5 gallons per flush, urinal	SO1053A
	A-47-A, Kit allows 1.28 GPF, high efficient toilet	SO1053C
4	B-73-A, "ADA" approved handle assembly	SO1109
5	A-6, Chrome plated handle coupling	SO1010
6	B-7-A, Chrome plated socket assembly	SO1080
7	B-32, Chrome plated handle grip only	SO1085
8	B-50-A, Handle repair kit	SO1105
8A	B-39, Handle seal only	SO1095
9	A-31, Handle gasket	SO1030
	F-5-A, 3/4" Chrome plated spud coupling assembly	SO1195
10	F-5-A, 1 <sup>1</sup> / <sub>4</sub> " Chrome plated spud coupling assembly	SO1200
	F-5-A, 1 <sup>1</sup> / <sub>2</sub> " Chrome plated spud coupling assembly	SO1205
11	V-551-A, vacuum breaker repair kit	SO1385
	V-500-AA, 3/4" x 9" vacuum breaker, 9" tailpiece	SO1360
12	V-500-AA, 1¼ x 9" vacuum breaker, 9" tailpiece	SO1370
	V-500-AA, 11/2" x 9" vacuum breaker, 9" tailpiece	SO1375

Item	Description	Order No.
13	H-550, Chrome plated stop coupling	SO1237
14	H-551-A, Chrome plated adjustable tailpiece, 2-1/16" long	SO1240
15A	H-553, O-Ring	SO1260
15B	H-552, Locking Ring	SO1253
16	H-700-A, Chrome plated 1" control stop	SO1280
10	H-700-A, Chrome plated 3/4" control stop	SO1275
17	H-541-A, Control stop repair kit for H-700-A 1" and $\frac{3}{4}$ ", also for the H-600-A 1" control stops	SO1250
17	H-543-A, Control stop repair kit, used with the H-600-A 3/4" control stops	SO1235
18	H-622, Chrome plated bonnet for the H-700-A 1" $\& 34$ ", and the H-600-A 1" control stops	SO1274
18	H-577, Chrome plated bonnet, used with the H-600-A ¾" control stops	SO1272
19	H-1010-A, <u>Vandal resistant</u> control stop cap, for H-700-A 1" & ¾", the H-600-A 1" control stops	SO1258
19	H-1009-A, <u>Vandal resistant</u> control stop caps, used with the H-600-A <sup>3</sup> / <sub>4</sub> " control stops	SO1257
20	H-573, Control stop cap, standard, for the H-700-A 1" & $\frac{3}{4}$ ", and H-600-A 1" control stops	SO1270
20	H-582, Control stop cap, standard, used with the H-600-A <sup>3</sup> 4" control stops	SO1265
21	H-574, Control stop cap with bumper	SO1262
22	H-576, Control stop cap with extended bumper	SO1263

# Individual Parts for Sloan Manual Flush Valves

## **Valve Head Repair Parts**



#### 1. Valve Disc Only

Description	Order No.
A-15-A Disc, goes on top of diaphragm	SO1015

#### 2. Diaphragms & Kit

Description	Order No.
A-156-A, Standard diaphragm only for "Royal" & "Regal" manual flush valves.	SO1065
A-156-AA Kit, Standard diaphragm <b>plus</b> the A-15-A disc <u>and</u> B-39 handle seal for "Royal" and "Regal" manually operated flush valves.	SO1070



#### 3. Relief Valves

Description	Order No.
A-19-AC, Relief valve for standard toilet flush valves	SO1020
A-19-AU, Relief valve for standard urinal flush valves	SO1025
A-19-ALC, Relief valve for low consumption urinal & toilet flush valves marked "LC" on valve cover	SO1026

#### 4. Guide Assemblies

Description	Order No.
A-163-A Guide Assembly for Toilets & Urinals	SO1075


## **Replacement Handle Parts**

Handle repair parts diagram below

Item No.	Description	Order No.
4	Standard length chrome plated handle assembly, Sloan No. B-32-A	SO1090
4	ADA approved longer chrome plated handle assembly, Sloan No. B-73-A	SO1109
5	Handle coupling, chrome plated Sloan No. A-6	SO1010
6	Socket assembly, chrome plated Sloan No. B-7-A	SO1080
7	Standard length handle <u>grip</u> only, chrome plated, Sloan No. B-32	SO1085
/	ADA approved longer handle <u>grip</u> only, chrome plated, Sloan No. B-74-A	SO1109A
8A	Item 8A, Standard handle seal can be used on all Sloan flush valves, Sloan No.B-39	SO1095
9	Handle gasket, A-31	SO1030

## Handle Repair Kits

Item No.	Description (See below diagram)	Order No.
	B-50-A, Standard handle repair kit used on all Sloan manually operated flush valves	SO1105
8	B-51-A, Premium handle repair kit with "Triple Seal" handle seal. Especially made for the "Royal" model of manually operated flush valves, but for use on all models: Last longer than the standard handle repair kit.	SO1106



# More Repair Parts for Sloan Flush Valves

Order

## Vacuum Breaker Assemblies

The "standard" V-500 vacuum breaker assemblies were provided with all Sloan "Royal" and "Regal" flush valves up to 1998. In January of 1998 Sloan began providing the high performance premium V-600 vacuum breaker assemblies on their "Royal" flush valves, while keeping the standard V-500 vacuum breaker on the more economically priced

Description

"Regal" model of flush valve.

V-600 vacuum
breaker assem-
blies utilize
vacuum breakers
made from
"Permex." This
material better
handles chlorine
and ammonia,
along with the
higher back pres-
sure from low con-
sumption fixtures.

V-500-A
V-600-A



V-500-AA V-600-AA



Description	No.
Standard VB Assem	blies
V-500-A, Vacuum breaker assembly <i>less tailpiece</i>	SO1355
V-500-AA, Vacuum breaker with 3/4" x 9" tailpiece	SO1360
V-500-AA, Vacuum breaker with 3/4" x 15" tailpiece	SO1362
V-500-AA, Vacuum breaker with 1" x 9" tailpiece	SO1365
V-500-AA, Vacuum breaker with 1-1/4" x 9" tailpiece	SO1370
V-500-AA, Vacuum breaker with 1-1/2" x 9" tailpiece	SO1375
V-500-AA, Vacuum breaker with 1-1/2" x 21-1/2" tailpiece	SO1380
V-500-AA, Vacuum breaker with 1-1/2" x 24-1/2" tailpiece	SO1383
Premium VB Assem	blies
V-600-A, Vacuum breaker assembly <i>less tailpiece</i>	SO1375A
V-600-AA, Vacuum breaker with 3/4" OD x 9" tailpiece	SO1361
V-600-AA, Vacuum breaker with 3/4" OD x 15" tailpiece	SO1363
V-600-AA, Vacuum breaker with 1¼" OD x 9" tailpiece	SO1372
V-600-AA, Vacuum breaker with 1¼" OD x 21½" tailpiece	SO1373
V-600-AA, Vacuum breaker with 1½" OD x 9" tailpiece	SO1377
V-600-AA, Vacuum breaker with 11⁄2" OD x 131⁄2" tailpiece	SO1378
V-600-AA, Vacuum breaker with 1½" OD x 21½" tailpiece	SO1380G

## Vacuum Breaker Kits

Description	Order No.	
V-551-A, standard vacuum breaker repair kit	SO1095	
V-651-A, premium Permex vacuum breaker repair kit: Longer lasting!	SO1106	



## **O-Ring Style Tailpieces**

Description	Order No.
Metal Lock Ring only	SO1253
Rubber O-Ring only	SO1095
Complete 2-1/16" long tailpiece	SO1240
Complete 3-1/16" long tailpiece	SO1245



Complete Tailpiece

Order No.

# **Coupling Assemblies**

The coupling assembly includes all items pictured directly above

<sup>3</sup> / <sub>4</sub> " coupling assembly	SO1145
1" coupling assembly	SO1150
1¼" coupling assembly	SO1155
1 <sup>1</sup> / <sub>2</sub> " coupling assembly	SO1160
Individual Repair Part	S
<sup>3</sup> ⁄4″ rubber gasket	SO1185
1" rubber gasket	SO1190
1¼" rubber gasket	SO1191
11⁄2" rubber gasket	SO1192
3/4" plastic ring	SO1165
1" plastic ring	SO1170
1¼" plastic ring	SO1175
1 <sup>1</sup> ⁄ <sub>2</sub> " plastic ring	SO1180

Description

## **Spud Coupling Trim**

Description	Order No.
3/4" spud coupling trim	SO1195
1" spud coupling trim	SO1200
1¼" spud coupling trim	SO1205
1 <sup>1</sup> / <sub>2</sub> " spud coupling trim	SO1210
Individual Repair Parts	
<sup>3</sup> ⁄ <sub>4</sub> " plastic ring	SO1165
1" plastic ring	SO1170
1¼" plastic ring	SO1175
11/2" plastic ring	SO1180
<sup>3</sup> ⁄4″ rubber gasket	SO1185
1" rubber gasket	SO1190
1¼" rubber gasket	SO1191
1 <sup>1</sup> / <sub>2</sub> " rubber gasket	SO1192



The spud coupling trim includes all items pictured directly above

## Pedal Button Flush Valve Repair Kit



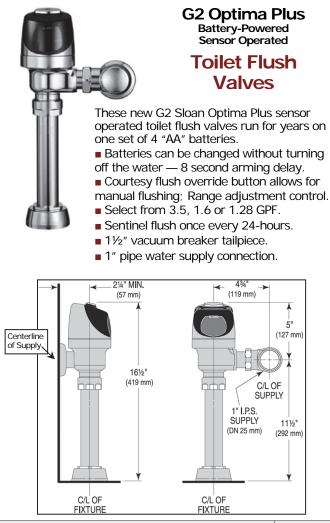
Description	Order No.
B-40-A, Complete Kit	SO1100
B-39, Seal only	SO1095

## Vacuum Breaker for "Old" Valves

For Flush Valves before 1971	Order No.	C
V-101-A, Repair Kit to convert old style (pre-1971) V100 vac- uum breaker into a code compli- ant V-500 vacuum breaker.	SO1325	V101A

# **Sloan Battery Powered Automatic Flush Valves**

## G2 Optima Automatic, Battery Powered Flush Valves



Description: Battery powered TOILET valves	Order No.
G2 Optima Plus Toilet Flush Valves	
<b>G2 8110</b> , Centerline of supply $11.5"$ above top of fixture, 3.5 gallons per flush, $1\frac{1}{2}"$ top connection	SN1155
<b>G2 8111</b> , same as 8110, but 1.6 gallons per flush for low consumption toilets, $1\frac{1}{2}$ " top connection	SN1157
<b>G2 8111-1.28</b> , same as 8110, but 1.28 gallons per flush for low consumption toilets, $1\frac{1}{2}$ " top connection	SN1157A
<b>G2 8113</b> , Centerline of supply 16" above top of fixture, 3.5 gallons per flush, 1½" top connection	SN1158
<b>G2 8113-1.6</b> , same as 8113, but 1.6 gallons per flush for low consumption toilet, $1\frac{1}{2}$ " top connection	SN1158A
<b>G2 8113-1.28</b> , same as 8113, but 1.28 gallons per flush for low consumption toilet, $1\frac{1}{2}$ " top connection	SN1157T
<b>G2 8115-1.6</b> , Centerline of supply 24" above top of fixture, 1.6 gallons per flush, $1\frac{1}{2}$ " top connection	SN1157D
<b>G2 8115-1.28</b> , Centerline of supply 24" above top of fixture, 1.28 gallons per flush, 1 <sup>1</sup> / <sub>2</sub> " top connection	SN1157H
<b>G2 8116-1.6</b> , Centerline of supply $27"$ above top of fixture, 1.6 gallons per flush, $1\frac{1}{2}"$ top connection	SN1158B



G2 Optima Plus Battery-Powered Sensor Operated

#### Urinal Flush Valves

These new G2 Sloan Optima Plus sensor operated urinal flush valves run for years on one set of 4 "AA" batteries. ■ Batteries can be changed without turning

- off the water 8 second arming delay. Range adjustment control for eliminating false flushing and courtesy flush button. Select from 1.5, 1.0 or 0.5 gallons per
- flush; Sentinel flush every 24-hours.
- 1¼" or ¾" vacuum breaker tailpiece.

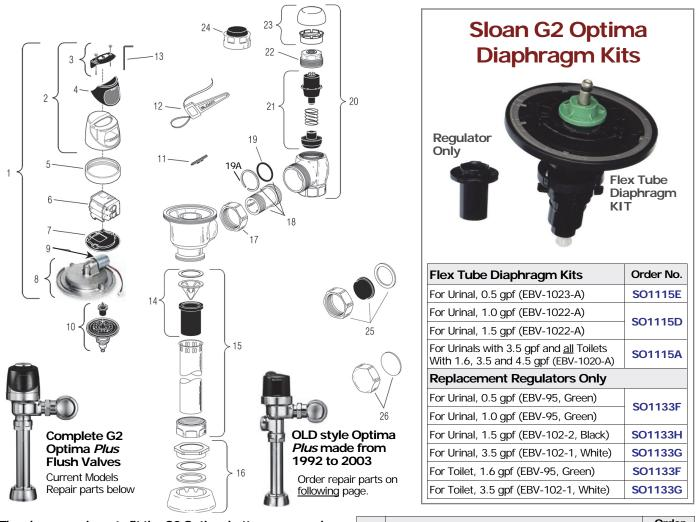
■ <sup>3</sup>⁄<sub>4</sub>" pipe water supply connection.

21/4" MIN 43/4' (119 mm) (57 mm) 5" (127 mm Centerline of Supply, 16½" (419 mm) C/L OF SUPPLY 34" I PS SUPPLY 111/2 (DN 20 mm) (292 mm) C/L OF C/L OF FIXTURE FIXTURE

Description: Battery powered URINAL valves	Order No.
G2 Optima Plus Urinal Flush Valves	
<b>G2 8180</b> , Centerline of supply 11.5" above fixture, 3.5 gallons per flush, <b>1¼</b> " top mounted urinals	SN1160
<b>G2 8180-1.5</b> , same as 8180 but 1.5 gallons per flush, for <b>1¼</b> ″ top mounted urinals	SN1161
<b>G2 8180-1.0</b> , same as 8180 but 1.0 gallons per flush, for <b>1¼</b> ″ top mounted urinals	SN1159
<b>G2 8186</b> , Centerline of supply 11.5" above fixture, 1.5 gallons per flush, <b>34"</b> top mounted urinals	SN1167
<b>G2 8186-1.0</b> , same as 8186 but 1.0 gallons per flush, for 3⁄4" top mounted urinals	SN1166
<b>G2 8186-0.5</b> , same as 8186, but 0.5 gallons per flush for <b>34</b> " top mounted urinals	SN1164
For High Efficiency Urinals	
<b>G2 8186-0.25</b> , same as 8186, but 0.25 gallons per flush for 3/4" top mounted urinals	SN1164E
<b>G2 8186-0.125</b> , same as 8186, but 0.125 gallons per flush for <b>¾</b> ″ top mounted urinals	SN1164H

Toll Free: 800.772.2099 Corder Online: www.StateSupply.com Fax: 651.774.7156 Sales@StateSupply.com

# Sloan G2 Optima Plus Flush Valve Repair Parts



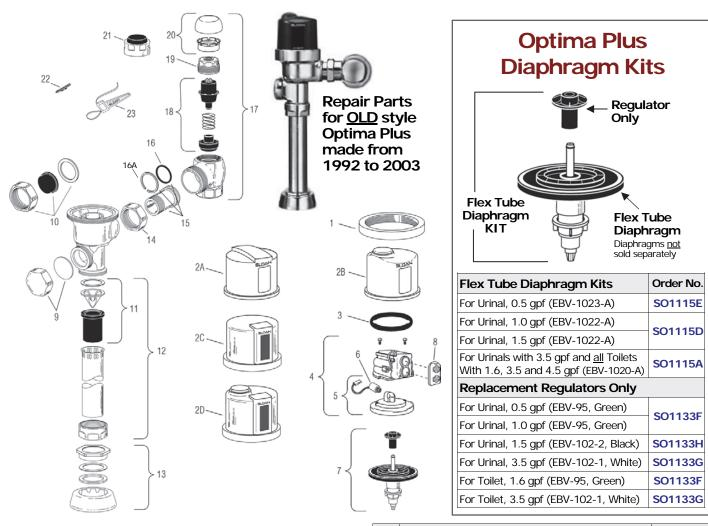
**The above repair parts fit the G2 Optima battery-powered flush valves:** Introduced in May, 2003 to replace the first generation Optima Plus automatic flush valves made from 1992 until 2002.

Item	Individual Parts Description	Order No.
1	EBV-138-A, G2 cover/ring/sensor assembly — Toilet	SO1134T
1	EBV-139-A, G2 cover/ring/sensor assembly — Urinal	SO1134U
2	EBV-142-A, Cover assembly	SO1134X
3	EBV-130-A, Override button assembly with tool, screws	SO1134L
4	EBV-131, Lens window cover	SO1134M
5	EBV-14, Locking ring	SO1116A
6	EBV-129-AC, G2 Complete Electronic Module (Toilets)	SO1134J
O	EBV-129-AU, G2 Complete Electronic Module (Urinals)	SO1134K
7	EBV-134, Cover Rest plate	SO1134P
8	EBV-145-A, G2 inside cover assembly with solenoid	SO1134Z
9	EBV-136-A, Solenoid only (for G2 modules only)	SO1134R
10	Valve repair kits and parts — See inset above	
11	EBV-91, Trim pot adjustment screwdriver	SO1116E
12	EBV-22, Strap wrench for maintenance & service	SO1116F
13	EBV-137, Hex wrench, 7/64 size (from your tool supply	/)
14	V-651-A, Vacuum breaker repair kit	SO1386
	V-600-A, 3/4 x 9" chrome plated vacuum breaker	SO1361
15	V-600-A, 1¼ x 9" chrome plated vacuum breaker	SO1372
	V-600-A, 11/2 x 9" chrome plated vacuum breaker	SO1377

Item	Individual Parts Description	Order No.
16	F-5-A, 3/4 Spud coupling, chrome plated (CP)	SO1195
	F-5-A, 1¼ Spud coupling, CP	SO1205
	F-5-A, 11⁄2 Spud coupling, CP	SO1210
17	H-550, Stop coupling, CP	SO1237
18	H-551-A, Adjustable tailpiece 2-1/16" long, CP	SO1240
19	H-553, O-Ring for tailpiece	SO1260
19A	H-552, Locking ring	SO1253
20	H-700-A, Water control stop complete, 1" CP	SO1280
20	H-700-A, Water control stop complete, 3/4" CP	SO1275
21	H-541-A, Control stop kit for H-700-A 1" and <sup>3</sup> /4" and H-600-A 1" screwdriver water control stops	SO1250
	H-543-A, Control stop kit for H-600-A ¾"	SO1235
22	H-622, Bonnet for H-700-A 1" and ¾" <u>and</u> H-600-A 1" screwdriver water control stops	SO1274
	H-577, Bonnet for H-600-A ¾" water control stop	SO1272
22	H-1010-A, Vandal-resistant cap for H-700-A 1" and ¾" <u>and</u> H-600-A 1" screwdriver water control stops	SO1258
23	H-1009-A, Vandal-resistant cap for H-600-A <sup>3</sup> 4" water control stop	SO1257
24	EBV-1019-A, Decorative stop cap, 3/4"	SO1134C
∠4	H-574, Decorative stop cap, 1"	SO1262
25	EBV-1018-A, Handle cap — Decorative	SO1134B
26	EBV-1019-A, Handle cap — Metal	SO1133

Toll Free: 800.772.2099 Corder Online: www.StateSupply.com Fax: 651.774.7156 Sales@StateSupply.com

# Sloan Optima Plus Valve Repair Parts, Old Style



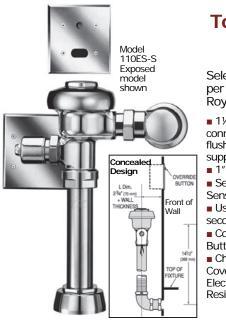
The above repair parts fit the Optima *Plus* battery-powered flush valves: The Optima *Plus* model was manufactured from 1992-2003. Replaced in 2003 by the G2 Optima battery-operated flush valves.

Item	Description	Order No.
1	EBV-14, Locking ring	SO1116A
2A	EBV-11, Plastic Cover (Urinal)	SO1116
2B	EBV-38-A, Plastic Cover with override button (Toilet)	SO1117
2C	EBV-55-A, <u>Metal</u> Cover (Urinal)	SO1118
2D	EBV-60-A, Metal Cover with override button (Toilet)	SO1118A
3	EBV-67, Cover gasket	SO1116C
4	EBV-146-A-U, Electronic Module (Urinal)	SO1114E
4	EBV-146-A-C, Electronic Module (Toilet)	SO1114B
5	EBV-21-A, Inside cover assembly with solenoid	SO1116B
6	EBV-144-A, Isolated solenoid operator	SO1133J
7	See "Diaphragm Kits" chart above	
8	EBV-46-A, Beam deflector	SO1134
9	EBV-1017-A, Handle cap—Metal	SO1133
10	EBV-1018-A, Handle cap—Decorative	SO1134B
11	V-651-A, Vacuum breaker repair kit	SO1386
	V-600-A, 3/4 x 9" vacuum breaker assembly	SO1361
12	V-600-A, 1¼ x 9" vacuum breaker assembly	SO1372
	V-600-A, 11/2 x 9" vacuum breaker assembly	SO1377

Item	Description	Order No.
	F-5-A, ¾" spud coupling, chrome plated	SO1195
13	F-5-A, 11/4" spud coupling, chrome plated	SO1205
	F-5-A, 11/2" spud coupling, chrome plated	SO1210
14	H-550, Stop coupling, chrome plated	SO1237
15	H-551-A, Adjustable tailpiece, 2-1/16", chrome plated	SO1240
16	H-553, O-Ring	SO1260
17	H-700-A, Water control stop complete, 1" CP	SO1280
17	H-700-A, Water control stop complete, 3/4" CP	SO1275
18	H-541-A, Control stop kit for H-700-A 1" and ¾" and H-600-A 1" screwdriver water control stops	SO1250
	H-543-A, Control stop kit for H-600-A 3/4"	SO1235
19	H-622, Bonnet for H-700-A 1" and 3/4" and H-600-A 1" screwdriver water control stops	SO1274
	H-577, Bonnet for H-600-A ¾" water control stop	SO1272
20	H-1010-A, Vandal-resistant cap for H-700-A 1" and $^{3\!4}$ " and H-600-A 1" screwdriver water control stops	SO1258
20	H-1009-A, Vandal-resistant cap for H-600-A <sup>3</sup> / <sub>4</sub> " water control stop	SO1257
21	EBV-1019-A, Decorative stop cap, 3/4"	SO1134C
	H-574, Decorative stop cap, 1"	SO1262
22	EBV-91, Adjustment screwdriver	SO1116E
23	EBV-22, Disposable strap wrench	SO1116F

# **Sloan AC Electric Automatic Flush Valves**

## AC Electrical Operated Flush Valves for TOILETS and URINALS



#### Toilet Flush Valves

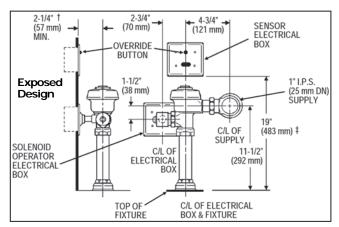
Select from 3.5 gallons per flush and 1.6 gpf Royal models.

■ 1½" bottom <u>or</u> back connection (for concealed flush valve) to top or back supply of toilet.

1" pipe supply line.
Self-Adaptive Infrared Sensor with Indicator Light
User friendly three (3) second Flush Delay

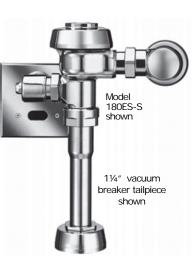
Courtesy Flush Överride
 Button

Chrome Plated Wall Cover Plates (for 2-gang Electrical Box) with Vandal Resistant Screws



Description - All models end with " <b>ES-S</b> "	Order No.
Exposed Sloan AC Electrical TOILET Flush	Valves
<b>Model 110</b> , Centerline of supply 11.5" above fix- ture, 3.5 gallons per flush, 1½" top mount	SN1011
<b>Model 111</b> , same as 110 but for low consumption 1.6 gallons per flush toilets, 11/2" top mount	SN1011A
<b>"Concealed" Sloan TOILET Flush Valves</b> Similar to above, but the valves are concealed behind the wall. Only the Sensor's electrical box is visible. For back supply Toilet.	
<b>Model 152</b> , same as 110, but valve is concealed behind wall, 3.5 gallons per flush, 1½" back mount	SN1011M
<b>Model 152-1.6</b> , same as 111, but valve is concealed behind wall, 3.5 gpf, 11/2" back mount	SN1011N

#### Urinal Flush Valves

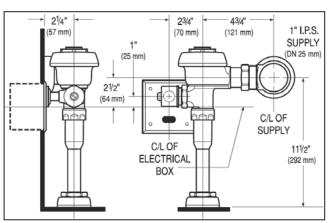


Select from 1.5, 1.0 and 0.5 gallons per flush (gpf) Royal models.

■ 1¼" (Model 180) or 3/4" (Model 186) vacuum breaker tailpiece. ■ 1" pipe supply line. EL-1500 Self-Adaptive Infrared Sensor with Indicator Light Non-Hold-Open Integral Solenoid Operator Chrome Plated Wall Cover Plate (for 2-gang Electrical Box) with Vandal Resistant Screws 1" I.P.S. Screwdriver Bak-Chek<sup>™</sup> Angle Stop

■ Free Spinning Vandal Resistant Stop Cap

Adjustable Tailpiece

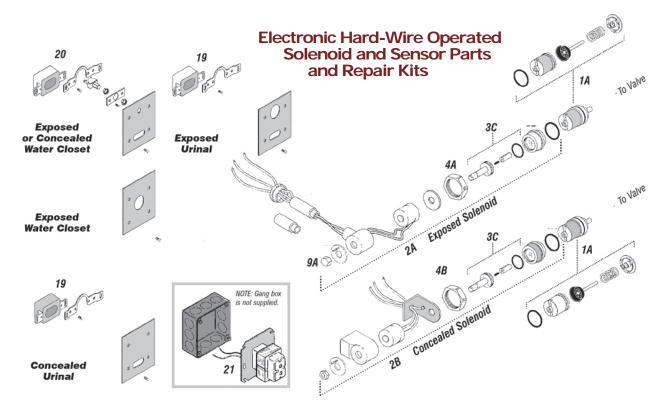


Description - All models end with " <b>ES-S</b> "	Order No.
Exposed Sloan AC Electrical URI NAL Flush	n Valves
<b>Model 180</b> , Centerline of supply 11.5" above fix- ture, 3.5 gallons per flush, <b>11⁄4</b> " top mounted uri- nals	SN1011T
<b>Model 180-1.5</b> , same as 180 but 1.5 gallons per flush, for 11/4" top mounted urinals	SN1011S
<b>Model 180-1.0</b> , same as 180 but 1.0 gallons per flush, for <b>1</b> ¼″ top mounted urinals	SN1011R
<b>Model 186</b> , Centerline of supply 11.5" above fix- ture, 1.5 gallons per flush, <b>34</b> " top mounted urinals	SN1012
<b>Model 186-1.0</b> , same as 186 but 1.0 gallons per flush, for 3/4" top mounted urinals	SN1012A
<b>Model 186-0.5</b> , same as 186, but 0.5 gallons per flush for <b>34</b> " top mounted urinals	SN1012B

Transformers sold separately. See item 21 on next page.

Toll Free: 800.772.2099 Corder Online: www.StateSupply.com Fax: 651.774.7156 Sales@StateSupply.com

# Sloan AC Electric Automatic Sensor Repair Parts



Item	AC Electrical Parts Description	Order No.
1A	3305043, EL-128-A Actuator Cartridge Assembly Repair Kit.	SO1142
2A	0305329, EL-124-2 CP 24 VAC Solenoid Assembly	SO1140
2B	0305331, EL-138-2 RB 24 VAC Solenoid Assembly	SO1143
3C	0305165, EL-163-A Solenoid Shaft Assembly	SO1120
4A	0301082, A-6 CP Handle Coupling	SO1010
4B	0301082, A-6 CP Handle Coupling	501010
9A	0305125, EL-101 CP Nut for Solenoid	SO1141
19	3305620, EL-1500 Urinal Sensor Replacement Kit (Urinal only)	SO1122
20	3305621, EL-1500-L Closet Sensor Replacement Kit (Closet only)	SO1123
21	0345154, EL-154 Transformer (120 VAC)	SO1119
21	0345999, EL-342 Transformer (240 VAC)	SO1120T

## Sloan Manual to Automatic Retro Kits

- Select from Urinal or Toilet Retrofit Kits!
   PERMEX<sup>™</sup> Synthetic Rubber Diaphragm
- with Dual Filtered Fixed Bypass. ADA Compliant OPTIMA Plus® Battery
- Powered Infrared Sensor for automatic "No Hands" operation.
- Isolated Latching Solenoid Operator, isolates magnetic components from water contact.
- Engineered Metal Cover with
- Replaceable Lens Window. ■ User-friendly three (3) second Flush Delay and Courtesy Flush<sup>™</sup>
- Override Button.
- Four (4) Size AA Batteries
- factory installed. "Low Battery" Flashing LED.
- Infrared Sensor Range
- Adjustment Screw
- Initial Set-up Range Indicator Light
- Diaphragm, Stop Seat and Vacuum
- Breaker molded from PERMEX™ Rubber Compound for Chloramine Resistance.

Description	Order No.
<b>Model RESS-U</b> , Optima Top-Mount, 1.0 to 1.6 GPF Battery-Powered Retrofit Kit for URINALS	SN1183
<b>Model RESS-C</b> , Optima Top-Mount, 1.6 GPF Battery-Powered Retrofit Kit for TOILETS	SN1170

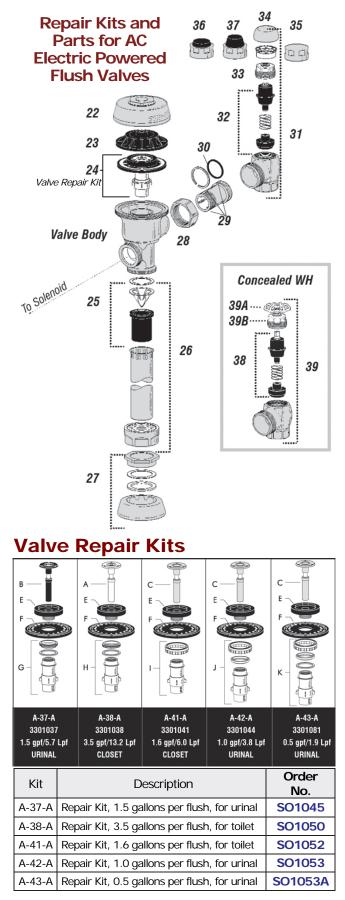
Before

AFTER

Battery

Powered!

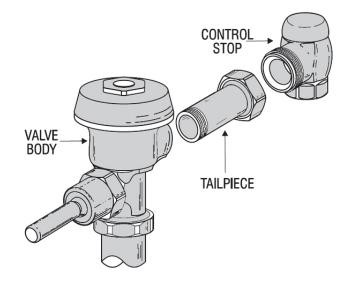
# Sloan AC Electric Automatic Valve Repair Parts



Item	Repair Parts Description	Order No.
22	0301172, A-72 chrome plated Cover	SO1060
23	0301168, A-71 Inside Cover	SO1055
24	See Valve Repair Kits in bottom, left-hand corner	
25	3323182, V-651-A Vacuum Breaker Repair Kit	SO1386
	0393004, V-600-AA 3/4" x 9" chrome plated Vacuum Breaker	SO1361
26	0393006, V-600-AA 1-1/4" x 9" chrome plated Vacuum Breaker	SO1372
	0393007, V-600-AA 1-1/2" x 9" chrome plated Vacuum Breaker	SO1377
	0306125, F-5-AW 3/4" chrome plated Spud Coupling Assembly	SO1195
27	0306140, F-5-AU 1-1/4" chrome plated Spud Coupling Assembly	SO1205
	0306146, F-5-AT 1-1/2" chrome plated Spud Coupling Assembly	SO1210
28	0308676, H-550 chrome plated Stop Coupling	SO1237
29	0308801, H-551-A chrome plated Adjustable Tail 2-1/16" long	SO1240
30	5308696, H-553 "O" Ring	SO1260
	3308386, H-700-A 1" Screwdriver Bak-Chek® Angle Stop chrome plated - complete	SO1280
31	3308384, H-700-A 3/4" Screwdriver Bak-Chek® Angle Stop chrome plated - complete	SO1275
22	3308853, H-541-A-SD Control Stop Repair Kit for use with 1" & 3/4" H-700-A , 1" H-600-A, 1" & 3/4" H-740-A and 1" H-540-A screw driver Stops	SO1250
32	3308856, H-543-A-SD Control Stop Repair Kit for use with 3/4" H-600-A and H-540-A screw driver Stops	SO1235
22	0308612, H-622 chrome plated Bonnet for use with 1" & 3/4" H-700-A and 1" H-600-A screw driver Stops	SO1274
33	0308843, H-577 chrome plated Bonnet for use with 3/4" H-600-A screw driver Stops	SO1272
34	3308791, H-1010-A 1" Vandal Resistant Control Stop Cap Assembly for use with 1" & 3/4" H-700-A and 1" H -600-A screw driver Stops	SO1258
34	3308790, H-1009-A 3/4" Vandal Resistant Control Stop Cap Assembly for use with 3/4" H-600-A screw driver Stops	SO1257
35	0308840, H-573 1" Control Stop Cap chrome plated for use with 1" & 3/4" H-700-A and 1" H-600-A screw driver Stops	SO1270
	0308848, H-582 3/4" Control Stop Cap chrome plated for use with 3/4" H-600-A screw driver Stops	SO1265
36	3308866, H-574 1" Control Stop Cap with Bumper for use with 1" & 3/4" H-700-A and 1" H-600-A screw driver Stops	SO1262
37	3308867, H-576 1" Control Stop Cap with Extended Bumper for use with 1" & 3/4" H-700-A and 1" H-600-A screw driver Stops	SO1263
20	3308860, H-1006-A Repair Kit for 1" Stops with Concealed WH for use with 1" H-700, H-600, and H-540 wheel handle Series Stops	SO1294J
38	3308859, H-1007-A Repair Kit 3/4" Stops with Concealed wheel handle for use with 3/4" H-700 wheel handle Series Stops	SO1294K
39	0388010, H-730-A 1" Concealed wheel handle Bak-Chek® Angle Stop, rough brass	SO1293
57	0388011, H-730-A 3/4" Concealed wheel handle Bak-Chek® Angle Stop, rough brass	SO1291
39A	3308872, H-1011-A Repair Kit (for Concealed wheel handle only; does not include bonnet)	SO1294N
39B	0208083, H-623 Bonnet	SO1274A
	0308705, H-561 Bonnet	SO1261

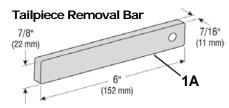
Toll Free: 800.772.2099 Order Online: www.StateSupply.com Fax: 651.774.7156 Sales@StateSupply.com

# **Sloan Tailpieces and Pedal Valve Repair Kit**



#### **Easily Remove Sloan Tailpieces!**

Sloan Adjustable and Ground Joint Tailpieces are assembled into the Valve Body using a pipe thread. Significant force is used to drive the Tailpiece into the Valve Body. As such, removal of the old Tailpiece may be difficult. For replacement, we recommend using the H-530 Tailpiece Removal Bar.



Remove the Flushometer cover and interior parts.Secure the Tailpiece Removal Bar vertically in a vice.

Place the Flushometer Tailpiece over the Bar. The cast lugs inside the Tailpiece will catch on the Bar.

Insert a length of 3/4" pipe into the barrel of the Valve Body.

Unscrew Tailpiece from Valve Body and assemble the new Tailpiece into the Valve Body in the reverse manner.

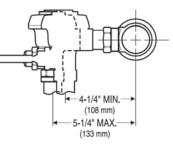
■ Use Teflon tape (or pipe sealant) on Tailpiece pipe threads.

Ensure that both the Coupling and the Locking Ring

(Adjustable Tailpiece only) are on the Tailpiece before tightening the assembly.

Do NOT use sealant on the first few threads of the Tailpiece.

The Tailpiece is the connection between the Valve Body and the Control Stop. Sloan Adjustable and Ground Joint Tailpieces are threaded into the Valve Body at the factory. Sloan Tailpieces are available in a variety of lengths to accommodate



lengths to accommodate installation rough-in errors and unique installation requirements.

## H-551-A Tailpieces and Repair Parts

The majority of flush valves supplied by Sloan since 1964 feature the H-551-A Adjustable Tailpiece. The valve Tailpiece connects to the Control Stop with a sliding O-ring seal. The H-551-A Adjustable Tailpiece standard length is 2-1/16". Designed for a standard flush valve installation where the distance between the centerline of the valve and the centerline of the water supply inlet is 4-3/4". The Adjustable Tailpiece allows for a variance of  $\pm 1/2$ " from this nominal dimension.



Different tailpiece lengths available. Order below.

Item	Description	Order No.
1A	Tailpiece Removal Bar	SO1232
1	Coupling Nut only, chrome plated	SO1237
2	Locking Ring only	SO1253
3	O-Ring only	SO1260
	2-1/16" tailpiece assembly (items 2, 3 & 4)	SO1240
4	3-1/16" tailpiece assembly (items 2, 3 & 4)	SO1245
4	4-1/16" tailpiece assembly (items 2, 3 & 4)	SO1246
	5-1/16" tailpiece assembly (items 2, 3 & 4)	SO1247

**Repair Kits for Pedal Operated Sloan Flush Valves** 



Exposed

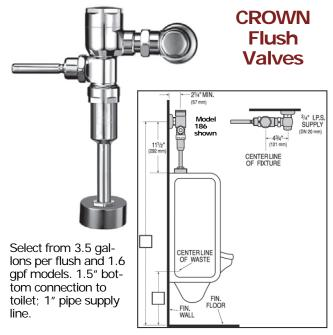


Concealed

Valve Style	Description	Order No.
	Complete pedal assembly	SO1296
Exposed	Replacement pedal only	SO1296B
	Pedal repair kit less pedal — internal parts	SO1100
	Replacement pedal only	SO1296A
Concealed	Screw for pedal (order with above pedal)	SO1296C
	Pedal repair kit less pedal — internal parts	SO1107

# Sloan Crown & Naval Flush Valves

## **CROWN and NAVAL Flush Valves for Toilets and Urinals**



Select from 3/4", 1-1/4" and 1-1/2" top spud connections for urinals (3/4" or 1-1/4") and toilets (1-1/2"). Order valves that flush 1.6, 1.0 and 0.5 gallon per flush. For harsh water conditions.

#### **FEATURES**

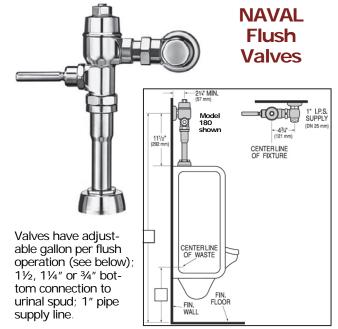
Quiet, Exposed, Piston Type, Chrome Plated Urinal Flushometer with the following features:

- Fixed Volume Piston with Filtered O-ring Bypass
- ADA Compliant Metal Oscillating Non-Hold-Open Handle with Triple Seal Handle Packing
- Locking Vandal Resistant Stop Cap
- Adjustable Tailpiece
- High Back Pressure Vacuum Breaker Flush Connection with One-piece Bottom Hex Coupling Nut
- Sweat Solder Adapter with Cover Tube and Cast Set Screw Wall Flange
- High Copper, Low Zinc Brass Castings for Dezincification Resistance
- Valve designed to accept Low and Ultra-Low Consumption Pistons only to ensure Water Conservation

Non-Hold-Open Handle, Fixed Metering Bypass and No External Volume Adjustment to Ensure Water Conservation

Handle Packing, Main Seat, Stop Seat and Vacuum Breaker to be molded from PERMEX™ Rubber Compound for Chloramine

Description	Order No.
CROWN Toilet Flush Valves	
<b>Model 111</b> , 1.6 gallons per flush, 1-1/2" top toilet spud connection, 1" water supply	SN1005H
CROWN Urinal Flush Valves	
<b>Model 186</b> , 1.0 gallons per flush, 3/4" top urinal spud connection, 3/4" water supply	SN1008J
<b>Model 180</b> , 1.0 gallons per flush, 1-1/4" top urinal spud connection, 1" water supply	SN1008F



Select from 3/4", 1-1/4" and 1-1/2" top spud connections for urinals (3/4" or 1-1/4") and toilets (1-1/2"). Valves have adjustable gallons per flush operation. For harsh water conditions.

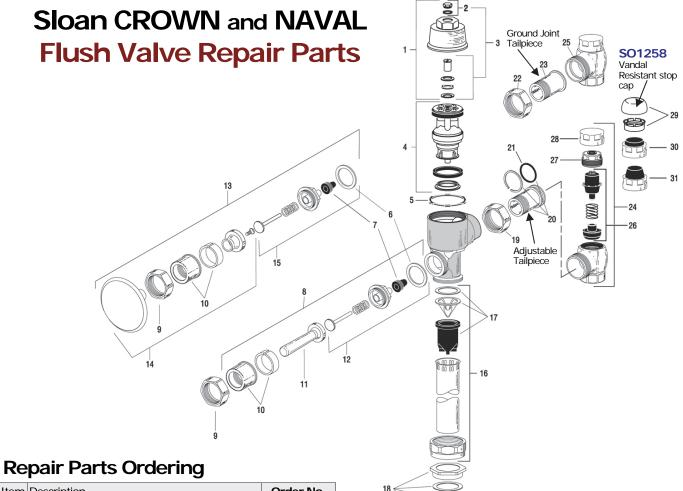
#### FEATURES

- Gallons per flush adjustable on all valves below: 0.5 gpf to 3.0 gpf
   Quiet, Exposed, Adjustable Piston Type, Chrome Plated Urinal Flushometer with the following features:
- ADA Compliant Metal Oscillating Non-Hold-Open Handle
- Self-cleaning Xpelor® Bypass Vandal Resistant Stop Cap
- Adjustable Tailpiece
- Vacuum Breaker Flush Connection
- Stamped Wall Flange
- Ultra High Copper, Low Zinc Brass Castings for Dezincification and
- Salt Water Resistance Handle Packing, Stop Seat and Vacuum Breaker to be Molded from PERMEX<sup>™</sup> Rubber Compound for Chloramine Resistance

Valve shall be in compliance to the applicable sections of ASSE 1037, ANSI/ ASME 112.19.6, and Military Specification V-29193.

Model 110 factory set to 3.5 gallons per flush; Model 111 factory set to 1.6 gallons per flush; **Model 186** factory set to 1.0 gallons per flush; **Model 180** factory set to 1.5 gallons per flush. <u>Gallons per flush adjustable on all valves</u>.

Description	Order No.
NAVAL Toilet Flush Valves	
<b>Model 110</b> , Adjust from 1.5 to 7.0 gallons per flush, 1-1/2" top spud connection, 1" water supply	SN1004B
<b>Model 111</b> , Adjust from 1.5 to 7.0 gallons per flush, 1-1/2" top spud connection, 1" water supply	SN1005E
NAVAL Urinal Flush Valves	
<b>Model 186</b> , Adjust from .5 to 3.0 gallons per flush, 3/4" top spud connection, 3/4" water supply	SN1010G
<b>Model 180</b> , Adjust from .5 to 3.0 gallons per flush, 1-1/4" top spud connection, 1" water supply	SN1008E



Item	Description	Order No.
1	CN-74-A, Chrome Plated Cover assembly	SO1298
2	CN-1007-A, Cap screw repair kit	SO1302
3	CN-1008-A, Regulating screw repair kit	SO1302A
	CN-1002-A, Piston assembly for toilet	SO1300
4	CN-1003-A, Piston assembly for urinal	SO1300A
	CN-1009-A, Piston assembly for shower	SO1302B
5	CN-76, Cover gasket	SO1298B
6	A-31, Handle gasket	SO1030
7	B-39, Handle seal	SO1095
8	B-32-A, Chrome Handle assembly	SO1090
9	A-6, Chrome Handle coupling	SO1010
10	B-7-A, Chrome Socket	SO1080
11	B-32, Chrome handle grip only	SO1085
12	B-50-A, Handle repair kit	SO1105
13	C-42-A, Chrome 3" push button assembly	SO1297
14	C-1000-A, 3" push button replacement kit	SO1297D
15	C-64-A, 3" push button repair kit	SO1297A
	V-500-AA, 3/4" x 9" vacuum breaker	SO1360
16	V-500-AA 1-1/4" x 9" vacuum breaker	SO1370
	V-500-AA, 1-1/2" x 9" vacuum breaker	SO1375
17	V-551-A, Vacuum breaker repair kit	SO1385
	F-5-A, Chrome 3/4" spud coupling	SO1195
18	F-5-A, Chrome 1-1/4" spud coupling	SO1205
	F-5-A, Chrome 1-1/2" spud coupling	SO1210

Item	Description	Order No.
19	H-550, Stop coupling	SO1237
20	NH-551-A, Chrome adjustable tailpiece, 2-1/16"	SO1303H
21	H-553, O-ring	SO1260
22	H-6, Chrome ground joint stop coupling	SO1214
23	NH-5, Ground joint tailpiece, 1-5/8"	SO1303G
	H-700-A, 1" Chrome screwdriver control stop for adjustable tailpiece (Item 20 above)	SO1280
24	<u>Repair Kit</u> , H-541-A, for 1" screwdriver control stop	SO1250
	H-700-A, 3/4" Chrome control stop for use with adjustable tailpiece (Item 20 above)	SO1275
	Repair Kit, H-543-A, for 3/4" control stop	SO1256
25	H-700-AG, 1" Chrome screwdriver control stop for use with ground joint tailpiece (Item 23 above)	SO1290
26	Repair Kit, H-541-A, for 1" control stop	SO1250
25	H-700-AG, 3/4" Chrome screwdriver control stop for use with ground joint tailpiece (Item 23 above)	SO1285
26	<u>Repair Kit</u> , H-543-A, for 3/4" screwdriver control stop	SO1256
28	H-573, Chrome stop cap, 1"	SO1270
	H-582, Chrome stop cap, 3/4"	SO1265
30	H-574, Chrome stop cap with bumper, 1"	SO1262
31	H-576, like H-574 with <u>extended</u> bumper, 1"	SO1263

Toll Free: 800.772.2099 ■ Order Online: www.StateSupply.com ■ Fax: 651.774.7156 ■ Sales@StateSupply.com

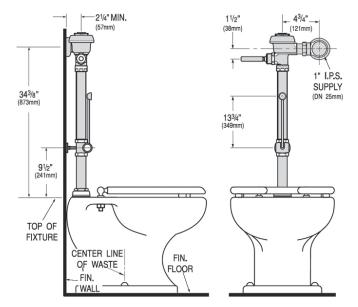
# **Sloan Bedpan Washer Flush Valves & Parts**



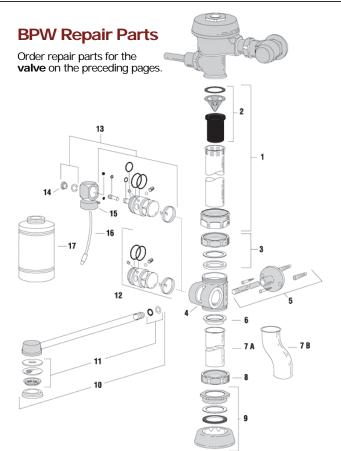
Model BPW-1000, Manual

#### Model BPW-8005, Automatic

This exposed bedpan washer and flush valve has all the advantages of the high quality "Royal" model flush valve, along with the Slimline Diverter Valve assembly with solid brass spray arm and counter balanced pivot assembly. A 1" pipe size "screw driver" control stop with vandal resistant cap; adjustable tail piece, vacuum breaker flush connection; wall support and flange; spud coupling and spud flange for 1-1/2" top spud; sweat solder adapter ring for 1" copper tube installation; chrome plated cover tube and chrome plated cast set screw wall flange. Select from manual or automatic flush valve.



Description	Order No.	
Model BPW-1000 Manual Flush Bedpan Wash	ers	
BPW-1000, 3.5 gallon flush for old style toilets	SN1017	
BPW-1005, 1.6 gallon flush for new style toilets	SN1018	
BPW-1100, 1.6 gallons per flush	SN1019	
Model BPW-8005 Automatic Flush Bedpan Washers		
BPW-8005 allows 3.5 gallons per flush	SN1019H	
BPW-8005-1.6 for low consumption toilets, 1.6 gpf	SN1019G	



Item	Description	Order No.	
1	V-600-AA 11/2" x 211/2" Vacuum Breaker Assembly	SO1380A	
I	V-600-AA 11/2" x 131/2" Vacuum Breaker Assembly	SO1378	
2	V-651-A, Vacuum breaker repair kit	SO1386	
3	F-2-A, 1-1/2" slip joint coupling	SO1160	
4	DV-1, Diverter valve body	SO1110D	
5	DV-1001-A, Wall support kit	SO1111F	
6	F-1003, Outlet tube gasket	SO1212	
7A	F-1005, Outlet tube	SO1212B	
7B	F-182, Outlet tube with 1-1/2" offset	SO1211	
8	F-2, 1-1/2" Coupling nut	CG1485	
9	F-5-A, 1-1/2" Spud coupling assembly	SO1210	
	DV-32-AA Spray arm replacement kit	SO1113	
10	DV-1013-A, Bio-Guard spray arm replacement kit	SO1113G	
	DV-1014-A, Short spray arm replacement kit	SO1113H	
11	DV-1007-A, Spray arm repair kit	SO1113F	
12	DV-1003-A, Pivot replacement kit	SO1111H	
13	DV-1002-A, Deoseptic pivot replacement kit	SO1111G	
14	DV-21, Plug button	SO1110E	
15	DV-33-A, Swivel & ball check assembly	SO1110G	
16	DV-36-A, Aspirator tube assembly	SO1110H	
17	DV-29, Deoseptic solution bottle	SO1110F	
Bedpan Washer Rebuild Kits			
Kit DV-50-A, <b>Diverter Rebuild Kit</b> , includes outlet tube gasket (#6), spray arm repair kit (#11), and all items in pivot replacement kit (#12) except pivot			

Toll Free: 800.772.2099 Order Online: www.StateSupply.com Fax: 651.774.7156 Sales@StateSupply.com

# Sloan "Old Style" Flush Valve Repair Parts

( Co

	Spaping Parts for Dublic Structure         Stagan "Rayad" Flugs for Dublic Structure         "Inserver the days my friend!"         You have Sloan Flush Valves this old it may for the that workhorse and simply buy a new of older" valves manufactured before 1971. Parts used for same-day shipping	y be time to model. fix these arts are J.		
Item	Description	Order No.		
1	Chrome cover, use new style	SO1060	1	8
2	Inside brass cover, use new style	SO1055		
3	A-19-AC, Relief valve for toilet	SO1020		
	A-19-AU, Relief valve for urinal	SO1025	Item	Description
4	A-15-A, Disc	SO1015		F-5-A, Spud coupling assembly, 3/4"
5	A-156-A, Diaphragm	SO1065	18	F-5-A, Spud coupling assembly, 1"
6	Brass Guide N/A, use the A-163-A guide	SO1075	_	F-5-A, Spud coupling assembly, 1-1/4"
	A-36-A, Valve Repair Kit for 4.5 gallon per flush toilet	SO1040		F-5-A, Spud coupling assembly, 1-1/2" F-2-A, Outlet coupling assembly, 3/4"
7	A-37-A, Valve Repair Kit for 1.5 gallon per flush urinal	SO1045	19	F-2-A, Outlet coupling assembly, 1"
	A-38-A, Valve Repair Kit for 3.5 gallon per flush toilet	SO1050		F-2-A, Outlet coupling assembly, 1-1/4" F-2-A, Outlet coupling assembly, 1-1/2"
9	A-156-AA, Washer set	SO1070	20	V-100-A Retrofit Kit, changes old V-100-A
10	B-32-A, New style handle assembly	SO1070	20	to current V-500-A vacuum breaker
10	A-6, Chrome handle coupling	SO1070	21	H-550, Stop coupling
12	B-7-A, Chrome socket	SO1080	22	H-551-A, Adjustable tailpiece, 2-1/16"
		301000		H-551-A, Adjustable tailpiece, 3-1/16"
1 2				
13 14	B-32, Chrome handle only B-50-A, Handle repair kit	SO1085 SO1105	23	H-540 1", Screwdriver stop repair kit H-540 3/4", Screwdriver stop repair kit

Local: 651.774.5985

Order No.

SO1195

SO1200

SO1205

SO1210

SO1145

SO1150

SO1155

SO1160

SO1235

SO1237

SO1240

SO1245

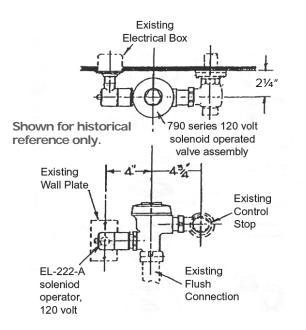
SO1250

SO1235

## "Discontinued" Sloan Solenoid Flush Valves & Parts


The Old Style EL-1-A motor operators and repair parts are no longer available.

## Please replace these obsolete units with New Battery or AC Powered, Automatic Sensing flush valves.

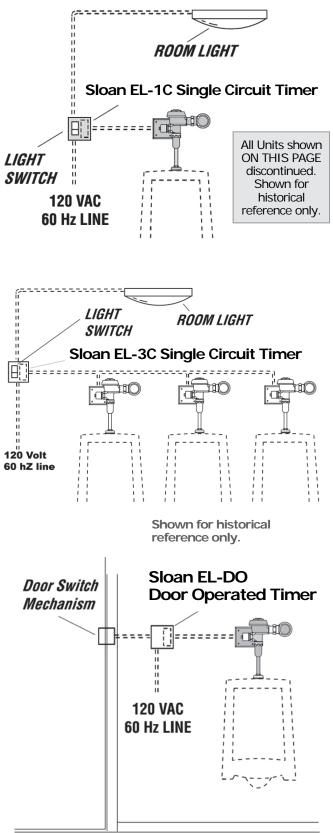


NO Longer Made - Replace Unit	Order No.
EL-222-A, valve-mount solenoid operator, 120 VAC	—
EL-1C, One-circuit timer	SN1020
EL-3C, Three-circuit timer	SN1025
EL-DO, Door operated timer	SN1030
*791 replacement valve, services 1 urinal	SN1200
*792 replacement valve, services 2 urinals	SN1210
*793 replacement valve, services 3 urinals	SN1220

\*Valves have O-Ring style adjustable tailpieces.

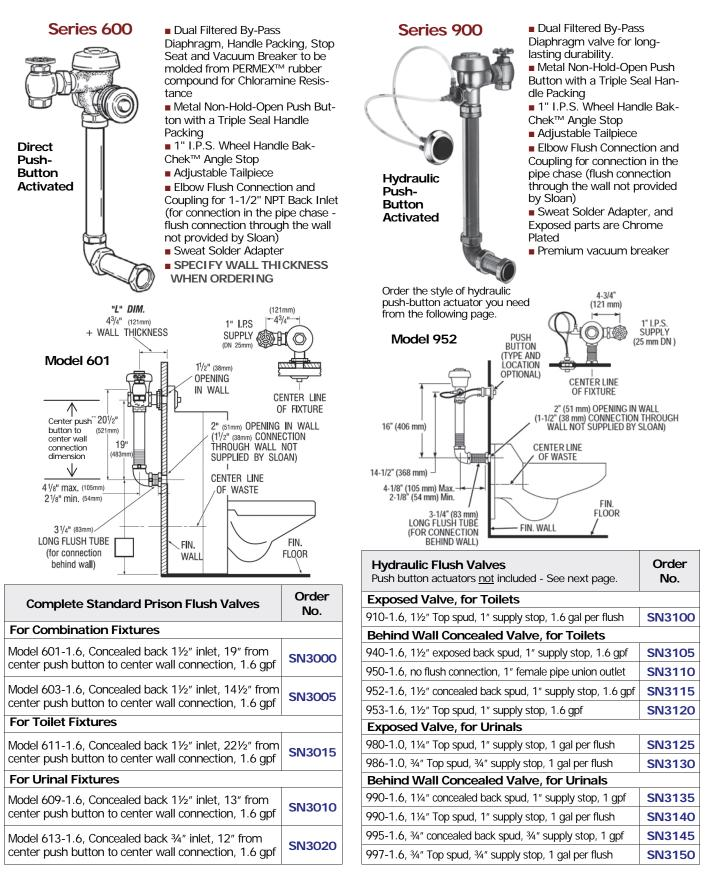


Shown for historical reference only.



# **Sloan Hydraulic & Push Button Flush Valves**

## Select the Push-Button Operation Style You Need!



## **Sloan Hydraulic Push Button Actuators**

## Hydraulic Push-Button Operation Actuators

**Model HY-33-A** Fixture Wall Push Button (PB) Assembly for use with Sloan Series 900 Hydraulic Flushometer. Recommended for installation where access behind the wall is available. Also for use with Sloan Easy Access<sup>™</sup> Wall Box.

Specifications: ADA Compliant Non-Hold-Open feature type Actuator

- Large diameter, Spring Loaded Button
- Wall Clamp and Threaded Rod for through the wall installation (for walls up to
- 8" (200 mm) thick) Spacer provided for walls less than 2" (50 mm) thick
- Mounting fasteners for installation on Sloan Easy Access Wall Box

Two 36" (914 mm) long flexible tubing for connection to Sloan Series 900 Hydraulic Flushometer





**Model HY-49-A** Metal Partition Push Button (PB) Assembly for use with Sloan Series 900 Hydraulic Flushometer. Recommended for installation on 1" (25 mm) metal

toilet stall partition.

#### Specifications:

- ADA Compliant Non-Hold-Open feature type Actuator
- Large diameter, Spring Loaded Button
- Mounting fasteners for installation on 1" (25 mm) thick metal toilet stall partition
- Two 36" (914 mm) long flexible tubing for connection to Sloan Series 900 Hydraulic Flushometer

**Model HY-100-A** Metal Button Fixture Wall Push Button (PB) Assembly for use with Sloan Series 900 Hydraulic Flushometer. Recommended for installation on Stainless Steel Prison Fixtures and other locations where extreme vandalism is a concern. Requires access behind the wall for installation and servicing.

**Specifications:** ADA Compliant Non-Hold-Open feature type Actuator Spring Loaded, Metal Button Wall Clamp and Threaded Rod for through the wall installation (for walls up to 8" (200 mm) thick) - Spacer provided for walls less than 2" (50 mm) thick Two 36" (914 mm) long flexible tubing for connection to Sloan Series 900 Hydraulic Flushometer





**Model HY-108-A** Metal Button Panel Mount Push Button (PB) Assembly for use with Sloan Series 900 Hydraulic Flushometer. Recommended for installation on Handicap and similar Stainless Steel Prison Fixtures where a front access panel is provided. Also for use with Sloan Easy Access™ Wall Box when used in locations where extreme vandalism is a concern. Requires access for installation and servicing.

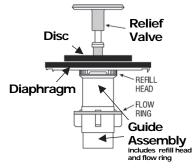
**Specifications:** ADA Compliant Non-Hold-Open feature type Actuator Spring Loaded, Metal Button Two 36" (914 mm) long flexible tubing for connection to Sloan Series 900 Hydraulic Flushometer.

Model No.	Actuator Description	Order No.
HY-33-A	Fixture wall push-button assembly	SN4000
HY-49-A	Metal partition push button assembly	SN4005
HY-100-A	Metal button, fixture wall PB assembly	SN4015
HY-108-A	Metal button, panel mount PB assembly	SN4020

Toll Free: 800.772.2099 Corder Online: www.StateSupply.com Fax: 651.774.7156 Sales@StateSupply.com

# Sloan Hydraulic Flush Valve Repair Parts

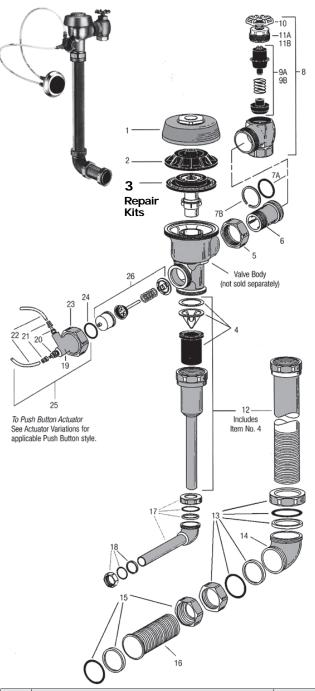
## Individual Valve Repair Parts



Description	Order No.
Relief valve for standard toilet. A-19-AC	SO1020
Relief valve for standard urinal. A-19-AU	SO1025
Relief valve for low-consumption valves with "LC" stamped on cover. A-19-ALCM	SO1026
Disc on top of diaphragm. A-15-A	SO1015
Diaphragm only, Single-Filtered, A-156-A	SO1065
Diaphragm Kit, includes diaphragm, disc, handle seal and handle gasket. A-156-AA	SO1070
Guide Assembly	SO1075
Valve Kits include all the appropriate parts shown above pre-assembled for easy installation	See No. 3 Below

#### Valve Repair Kits and Other Parts

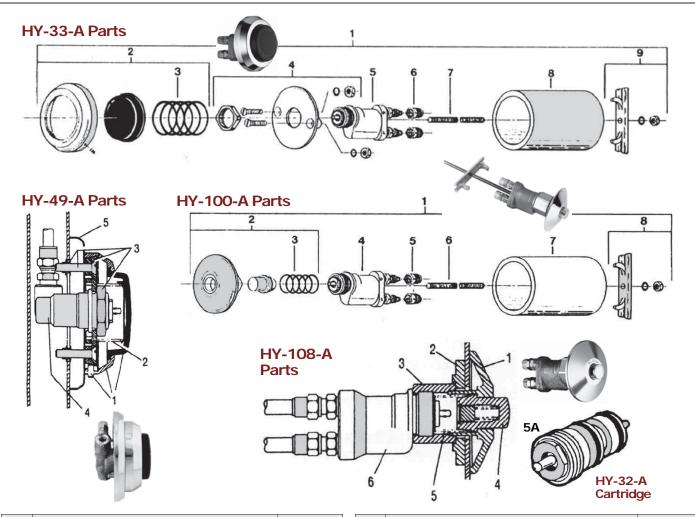
Item	Description	Order No.
1	A-72, Outside cover	SO1060
2	A-71, Inside cover	SO1055
	A-1041-A, Valve Kit for Toilets, 1.6 gpf	SO1076B
	A-1038-A, Valve Kit for Toilets, 3.5 gpf	SO1076A
3	A-1043-A, Valve Kit for Urinals, 0.5 gpf	SO1076D
	A-1042-A, Valve Kit for Urinals, 1.0 gpf	SO1076C
	A-1037-A, Valve Kit for Urinals, 1.5 gpf	SO1076
4	V-651-A, vacuum breaker repair kit	SO1386
5	H-550, brass tailpiece coupling	SO1237
6	H-551-A, brass adjustable tailpiece, 2-1/16"	SO1240
7A	H-553, O-Ring	SO1260
7B	H-552, Locking ring	SO1253
8	H-730-A, Wheel handle control stop	SO1293
9A	H-541-A, 1" pipe size repair kit for H-730-A	SO1294J
9B	H-543-A, 3/4" repair kit for H-730-A	SO1294K
10	H-558-A, wheel handle only	SO1260X
11A	H-623, 1" pipe size brass bonnet	SO1261
11B	H-623, 3/4" pipe size brass bonnet	SO1274
12	Vacuum breakers (specify size & length)	
13	F-2-AA, includes all parts indicated	SO1161



Item	More Parts	Order No.
14	F-21, brass elbow	SO1210J
15	F-2A, parts as indicated (1-1/2" size)	SO1160
16	F-100, brass flared end specify length	
17	F-15-A, as indicated for 3/4" pipe — specify len	gth
18	F-2-A, parts as indicated (3/4" size)	SO1145
19	HY-25, valve actuator housing only	SO3010
20	HY-24, tube fitting (2 each required)	SO3005
21	HY-35, tube fitting nut (2 each required)	SO3025
22	HY-30, 1/4" x 48" tubes (2 ea. required)	HY-30
23	A-6, actuator housing coupling nut only	SO1010
24	DO-22, O-Ring	SO1110B
25	HY-109-A, Actuator Housing Assembly	SO3040
26	HY-83-A, Actuator cartridge assembly	SO3030

Toll Free: 800.772.2099 Corder Online: www.StateSupply.com Fax: 651.774.7156 Sales@StateSupply.com

# Hydraulic Push Button Actuator Repair Parts

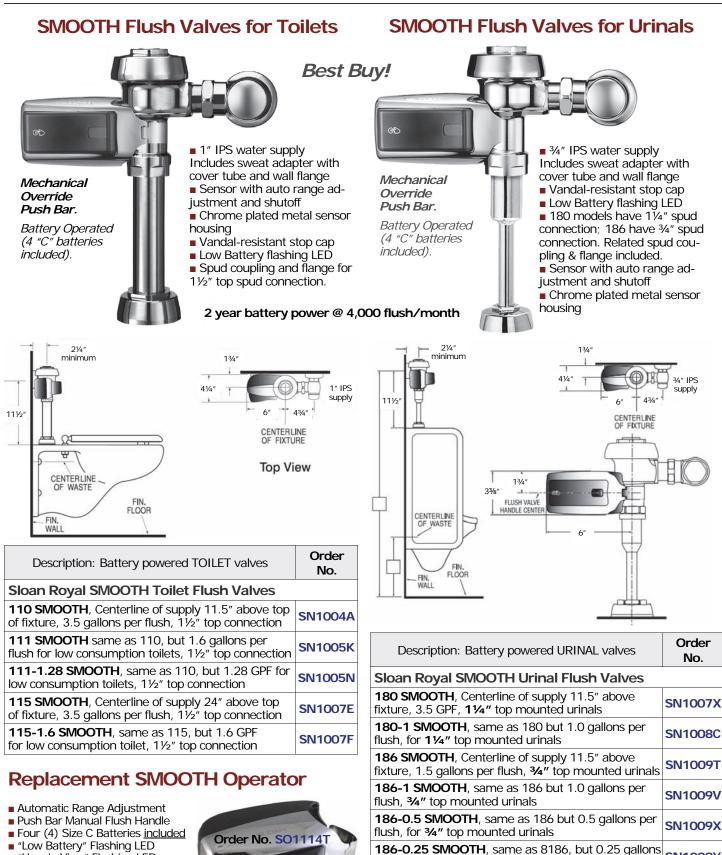


Part No.	Parts Description	Order No.
	HY-33-A Repair Parts	
1	HY-33-A Fixture Wall Push Button Assembly	SN4000
2	HY-1000-A Push Button Kit	SO3050
3	HY-3 Spring	SO3000
4	HY-1001-A Mounting Flange Kit	SO3055
5	HY-50-A Actuator Assembly	SO3028
6	HY-35 Tube Fitting Nut (2 required)	SO3025
7	HY-29 Threaded Rod	SO3015
8	HY-105 Spacer	SO3035
9	HY-1002-A Mounting Strap Kit	SO3060
	HY-49-A Repair Parts	
1	HY-1000-A Push Button Kit - includes Push Button, Flange, Spring & Set Screw	SO3050
2	HY-3 Spring	SO3000
3	HY-1003-A Mounting Flange Kit - includes Mounting Flange, Mounting Nut, Screws (2) & Tinnerman Nuts (2)	SO3065
*	HY-32-A Push button cartridge only	SO3020
4	HY-71-A Actuator Assembly (includes HY-32-A cartridge assembly)	N/A
5	HY-46 Mounting Flange	N/A

Part No.	Parts Description	Order No.
	HY-100-A Repair Parts	
1	HY-100-A Fixture Wall Metal Button Assembly	SN4015
2	HY-111-A Metal Button Kit	SO3045
3	EL-109 Spring	N/A
4	HY-50-A Actuator Assembly	SO3028
5	HY-35 Tube Fitting Nut (2 required)	SO3025
6	HY-29 Threaded Rod	SO3015
7	HY-105 Spacer	SO3035
8	HY-1002-A Mounting Strap Kit	SO3060
	HY-108-A Repair Parts	
1	HY-91 Flange	N/A
2	HY-94 Mounting Washer	N/A
3	HY-93 Mounting Nut	N/A
4	HY-86-A Push Button Assembly	N/A
5	EL-109 Spring	N/A
5A	HY-32-A Push button cartridge only	SO3020
6	HY-50-A Actuator Assembly (includes HY-32-A cartridge assembly)	SN4010

Toll Free: 800.772.2099 Order Online: www.StateSupply.com Fax: 651.774.7156 Sales@StateSupply.com

# **Sloan Automatic Flush Valves for Toilets & Urinals**



- "Low Battery" Flashing LED
  "User in View" Flashing LED
- Installation requires only a
- standard screwdriver.
- 25 to 80 psi Operating Range

per flush for 3/4" top mounted urinals

186-0.125 SMOOTH, same as 8186, but 0.125

gallons per flush for 3/4" top mounted urinals

SN1009Y

SN1009Z