This unit provides no anti-siphon or backflow protection.

Freezeless Wall Hydrants Model 70



The Model 70 is a frost proof wall hydrant with recessed head. The hydrant is designed for irrigation purposes to blend with modern architecture for installation on schools, office buildings, churches, apartments, motels, stores, shopping centers and industrial buildings.

SPECIFICATIONS:

VALVE SEAT - Permanent type brass valve body with hemispherical seating surface.

- **STEM –** Hardened stainless steel stem resists damage.
- **PACKING –** EPDM rubber with adjustable packing nut.
- **OPERATING ROD –** 3/8" solid brass
- **OPERATION T**amper resistant removable tee key.

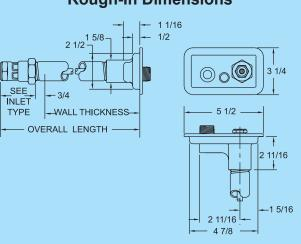
CASING - 1" galvanized steel pipe

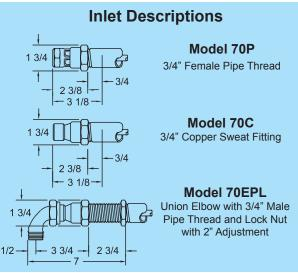
HOSE NOZZLE – 3/4" male hose thread Optional 1" hose thread

- **INLETS** As shown at right.
- MAX PRESSURE 125 p.s.i.
- MAX TEMPERATURE 120° F



Model 70





For Installation / Troubleshooting Instructions go to www.woodfordmfg.com or call 1-800-621-6032

Specify as follows:

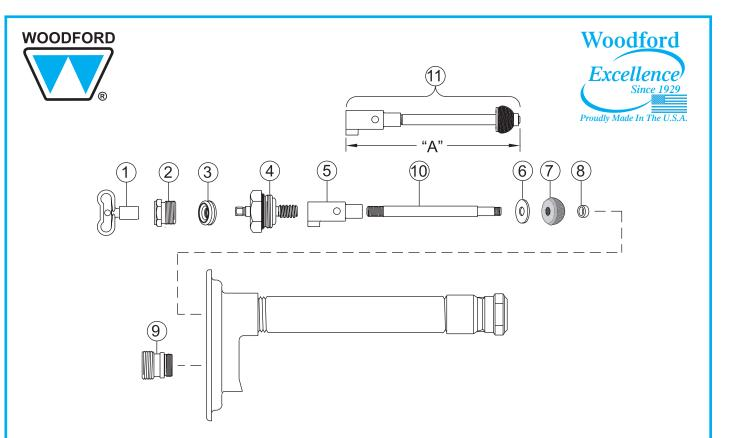
Wall hydrant shall be recessed type Woodford Model 70. 3/4" hose thread nozzle. Hardened stainless steel operating stem. Packing nut secured with lock nut. Permanent type valve body with large hemispherical seating surface. Exterior finish to be Chrome Plated (options: Polished Brass or Rough Brass). Loose tee key to be furnished with each hydrant. Wall thickness to be inches

When ordering, specify model number, inlet and finish.

©2010 WOODFORD Mfg. 0369

Rev. 08/10 Form No. 70.114





	Μ	ODEL 70 PARTS LIST	OPERAT	OPERATING ROD ASSEMBLY					
ITEM	I PART#	DESCRIPTION		DIM "A"					
1	50009	Тее Кеу	Wall						
2	30109	Packing Nut - chrome	Thickness	Length	Part No.				
	30107	Packing Nut - brass	4	5 1/2"	55304				
3	30247	Packing	6	7 1/2"	55306				
4	55177	Head Nut Assembly - chrome	8	9 1/2"	55308				
	55176	Head Nut Assembly - brass	10	11 1/2"	55310				
5	51014	Yoke Nut	12	13 1/2"	55312				
6	50027	Plain Support Washer	14	15 1/2"	55314				
7	51013	Ball Valve Rubber	16	17 1/2"	55316				
8	50028	Round Brass Nut	18	19 1/2"	55318				
9	55437	Hose Nozzle - chrome	20	21 1/2"	55320				
	55435	Hose Nozzle - brass	22	23 1/2"	55322				
10		Operating Rod (Sold with item 11 only)							
11		Operating Rod Assembly (See chart Dim. "A")	24	25 1/2"	55324				
	RK-70	Repair Kit (Includes Items 1-8)							

Wall Thickness	4	6	8	10	12	14	16	18	20	22	24
Overall Length	7 1/8	9 1/8	11 1/8	13 1/8	15 1/8	17 1/8	19 1/8	21 1/8	23 1/8	25 1/8	27 1/8
Shipping Wt.	4.5	4.8	5.1	5.5	5.9	6.4	6.8	7.3	7.9	8.2	9

For more information contact... WOODFORD MANUFACTURING COMPANY

2121 Waynoka Road, Colorado Springs, Colorado 80915 • Phone: (800) 621-6032 • Fax: (800) 765-4115 To view our complete product line visit: www.woodfordmfg.com or email: sales@woodfordmfg.com A Division Of WCM Industries, Inc.